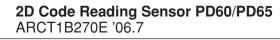


$\frac{\text{2D CODE READING SENSOR}}{PD60/65}$



Robust Reading of 2D Codes. For Direct Marking on Metal Parts.



New

http://www.nais-e.com/vision/ Panasonic... the new name for **NAIS**

Matsushita Electric Works, Ltd.

Image detection capability improved by image correction using our new pre-processing functions and original decoding functions.

In manufacturing environments, 2D codes are used to record and store various kinds of data, using direct marking, as a method for product quality improvement and as a response to quality-related problems.

Panasonic has produced the PD60/PD65 to realize high accuracy in the highly problematic reading of the direct marking of 2D codes on metal parts.

(Main Characteristics)

- 1. Realization of highly accurate reading using original algorithm
- 2. Industry's first*1 oil-resistant construction (IP67G*2), ensuring maintainability
- 3. 2 types of image storage functions (write to main unit memory, export from USB port)
- 4. Simple setup of even high-level functions using powerful software tool "PDTOOL" PDTOOL can be downloaded free of charge from our Web site (www.nais-e.com/vision/).







2D CODE READING SENSOR PDD60 [Stationary Type]

Field of View	110mm: 12×10mm	
	200mm: 25×20mm	
Integrated Light	White LED	
Light Configuration	4 Control Sections	
Protection Construction	IP67G *2	
Read Method	Triggered by I/O	
Pre-processing	FPGA Pre-processing + Software Pre-processing	

*1 As of 25 May 2006 (as surveyed by Panasonic) *2 Fulfils IP67G only when USB connector cap is fitted.

*3 Reads when Special Read is carried out. However, there are conditions under which reading is not possible.

2D CODE READING SENSOR PD65 [Handy Type]


Field of View	25×20mm
Integrated Light	White LED
Light Configuration	Dual Side Lighting/Diffuse Lighting
Protection Construction	IP67G *2
Read Method	Triggered by button push
Pre-processing	FPGA Pre-processing + Software Pre-processing

PD60



Oil-resistant construction (IP67G*²) allows for peaceof-mind even in oily conditions.

Out of consideration for actual usage environments, we have created the industry's first oil-resistant construction (IP67G*2) to allow peace-of-mind when using even with gloves covered in machine oil or detergent.



200mm Long Range.

A 200mm long range lens (ANPD060-25) is fitted out of consideration for the attachment locations possible with industrial equipment.

Equipped with handy

hook hole for hanging.

Control of Lighting Possible

Control of lighting sections.

Allows for stable reading regardless of variations in background, reflective properties and material quality of the marked object.







OK

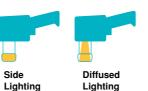
The lower part is too bright so uniformity is not possible and the image is not stable. The lower light sections are turned off, the brightness becomes uniform and a stable reading can be taken.

PD65

Control of Lighting Possible

Dual lighting

Reading under the optimum lighting conditions is made possible by the automatic light switching function, which switches between 2 lighting patterns to allow greater improvement of the accuracy of reading of direct marking.



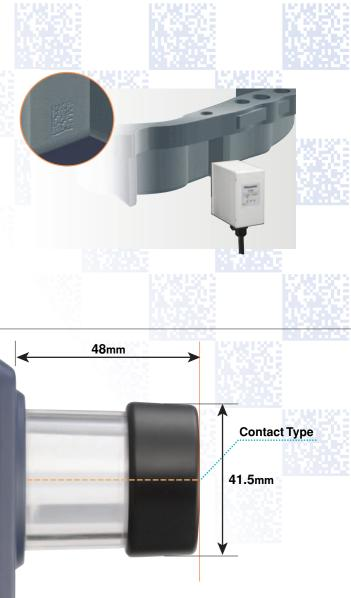
Double Signal Notification

Whether reading is possible or not can be confirmed visually during operation. **Ready to Read** Green Light + Buzzer

Read Not Possible Orange Light



3



➤ 200mm





Construction with Emphasis on Maintenance

Just in case some problem occurs with the product, the controller part and cable part are connected with an oil-resistant connector, allowing the controller part to be replaced immediately. This practical construction eliminates the need for troublesome cable tracing and re-laying and allows priority to be given to restoring the work environment.

Advanced Oil-Resistant Construction (IP67G*2)

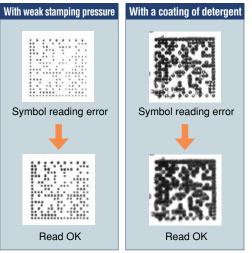
With its oil-resistant capabilities, an industry first for a 2D code reader, the unit can be used with peace-of-mind even in automobile parts manufacturing environments (with engines, transmissions, etc.) in which machine oil and detergents are used.

Dedicated Software Tool "PDTOOL" for Easy Setup

The software tool "PDTOOL" has been enhanced to allow settings to be made easily even with the more advanced functions. PDTOOL can be downloaded free-of-charge from our Web site

Development of original algorithm with image processing technology cultivated over 20 years by MEW.

We have greatly improved the accuracy of reading direct marking on metal, which is highly problematic for automatic reading, and greatly improved the image detection abilities with image correction using our new preprocessing functions and a new library.



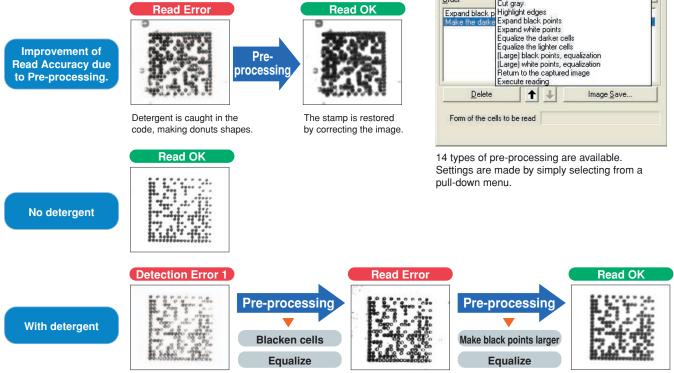
Real-time Image Storage.

Realization of traceability. Images with read errors (or all images) can be stored in the main unit.

In addition, using the free utility tool PDTOOL, images can be transferred to a PC and stored in specified folders in real time.


Further Improvement of Decoding Capabilities with Pre-Processing Functions

In pre-processing, various original algorithms are applied to images of difficult-to-read 2D codes to improve their readability. In the past, read accuracy was improved for stamp errors (stained, chipped, tilted, flipped or black/white reversed codes) on hard-to-read metal surfaces.



Guide light (red LED) enables easy fitting and installation

Two red-LED guide lights allow quick installation of the unit in the optimum position.



Application

Supports 2D codes indicated on a great variety of applications

Automotive components (e.g. metal parts, engines)













dustry

first

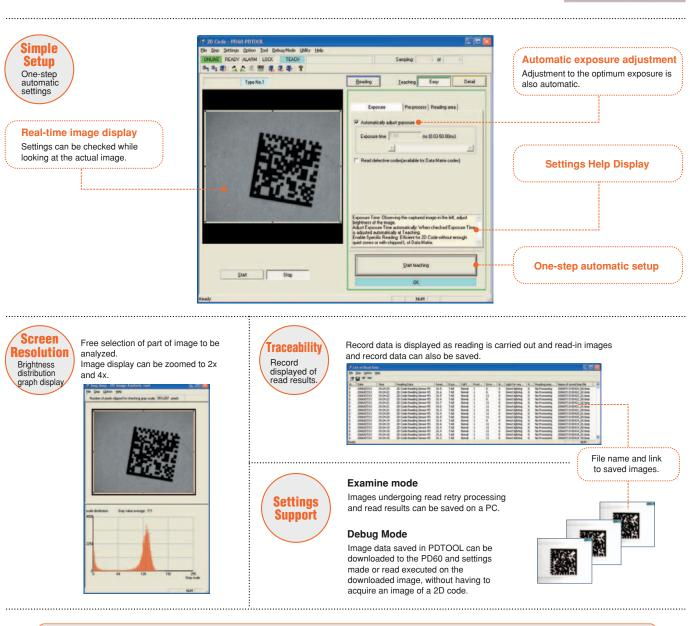
Methods	Make	Make the darker/brighter cells black/white				
Max		Make the darker cells black				
			hter cell		lack/white	-
<u>I</u> rder Expand black Make the dar	ke Expan Expan Equali: Equali: (Large (Large	ay ht edg d black d white ze the l ze the l) black) white i to the	points points darker ce ighter ce points, e capture	lls qualization qualization		
Dele	te .		1	Ima	ge Save	

Printed circuit board assemblies (**Printing type** (Direct printing)) Laser marking Glass boards, wafers, printed circuit boards, etc. Stamping Metal parts, engines, etc. Ink jet printing Automotive components, packages, paper, cardboards, printed circuit boards, etc.

Simple setup using the free software "PDTOOL".

PDTOOL provides the customer with 4 convenient functions

The latest version of PDTOOL, the setup software tool which aims at ease of use with multiple functions, is available for download from the Web.



PDTOOL can be downloaded free of charge from our Web site

www.nais-e.com/vision/

Panasonic

Vision

Interface




Table of Order Numbers

Name		Part No.	Content	
2D code reading		ANPD060-12	Field of view: 12×10mm Installation distance: 110 \pm 5.5mm	
sensor	PD60	ANPD060-25	Field of view: 25×20mm Installation distance: 200±10mm	
		ANPD060S25	Field of view: 25×20mm Installation distance: 105±5mm	
	PD65	ANPD065-25	Field of view: 25×20mm (In 24.5 mm diameter guide pipe.) Installation distance: Contact type	
Attachment Bracket ANE8870 For		For mounting PD60		
PDTOOL	PDTOOL		Setup Software Tool Note: free download from our Web site	
Extension Cab	Extension Cable		3m	
			5m	
			10m	
Options (repai	Options (repair parts)		Set with PD60 front panel, packing, and stop screws.	
		ANPD068-G1	Set with PD65 guide pipe, packing, and stop screws.	
		ANPD068-K1	2700 mm power supply I/O cable for PD 60.	

General Specifications

General Specifications

Item	Specification				
	PD60	PD65			
Rated operating voltage	24 V DC				
Operating voltage range	21.6 to 26.4 V DC (including ripples)				
Rated current consumption	0.5 A max.				
Ambient temperature in use	0 to +40°C				
Storage ambient temperature	-20 to +60°C (no freezing or condensation)				
Ambient humidity in use	35 to 85%RH (at 25°C no freezing or condensation)				
Storage ambient humidity	35 to 85%RH (at 25°C no freezing or condensation)				
Noise immunity	1000 V pulse width 50 ns/1 µs (using noise simulator method)				
Vibration resistance	10 to 55 Hz, 1 sweep/min. Double amplitude of 1.5 mm. 30 min. each in X, Y and Z directions				
Shock resistance	196 m/s ² , 5 times each in X, Y and Z directions				
Insulation resistance (initial)	Min. 100MΩ (with a 500 VDC isolation resistance tester) Note 1: Parallel input/parallel output, parallel input/power, parallel input/functional earth, parallel output/power, parallel output/functional earth, power/functional earth.				
Breakdown voltage (initial)	500V AC/1 minute (600V AC/1 second) Cut-off current 10mA Note 1: Parallel input/parallel output, parallel input/power, parallel input/functional earth, parallel output/power, parallel output/functional earth, power/functional earth.				
Protective Construction	IP67G Note 2:				
Mass Note 3:	Approx: 500 g Approx: 700 g				

Note *1 Evaluation was carried out with the primary side power supply varistor and capacitor removed from the internal circuit of the device. Note *2 Evaluation was carried out with the USB cable not connected and the waterproof cap

in place. Note *3 Weight includes power supply I/O cable.

Options (repair parts)
Options (repair parts)
ANPD068-P1 ANPD068-G1 ANPD068-K1

Function Specifications

Main Unit

Item			Specification			
			PD60	PD65		
Туре			Stationary Type	Handy Type		
Light Configuration			4 Control Sections	Dual Side/Diffused Lighting		
Read M	ethoo	i	External Start, Auto start Trigger button			
lmage c	aptu	re element	Black/white C-MOS			
Valid pix	xels		352 horizontal $ imes$ 288 verti	cal pixels (100,000 pixels)		
lmage c	aptu	re light source	White LED			
Expected life Exposure time			Expected Life: Min. 30000 hours (until light intensity falls to 50%) (at 25°C, internal trigger: ON, read time: 60ms, exposure time: 3ms)			
			Shutter timing and interlock (0.03 to 50 ms)			
Visual Pilot Beam		Beam	Red LED			
Input/ Parallel		allel	Power I/O Cable			
υτιραι	Output Input		2 Photo-coupler Inputs (trigger: 1 bit, model switch: 1 bit)			
Output		Output	3 PhotoMOS outputs (ready: 1 bit, alarm: 1 bit, OK/NG: 1 bit)			
Serial		ial	Power I/O cable (RS232C communication: Max. 57600 bit/s)			
	USB PC I/P Supported OS		USB Cable (AB Type) Sold separately			
			USB1.1			
			Windows [®] XP, 2000, Me, 98SE			

Application Software

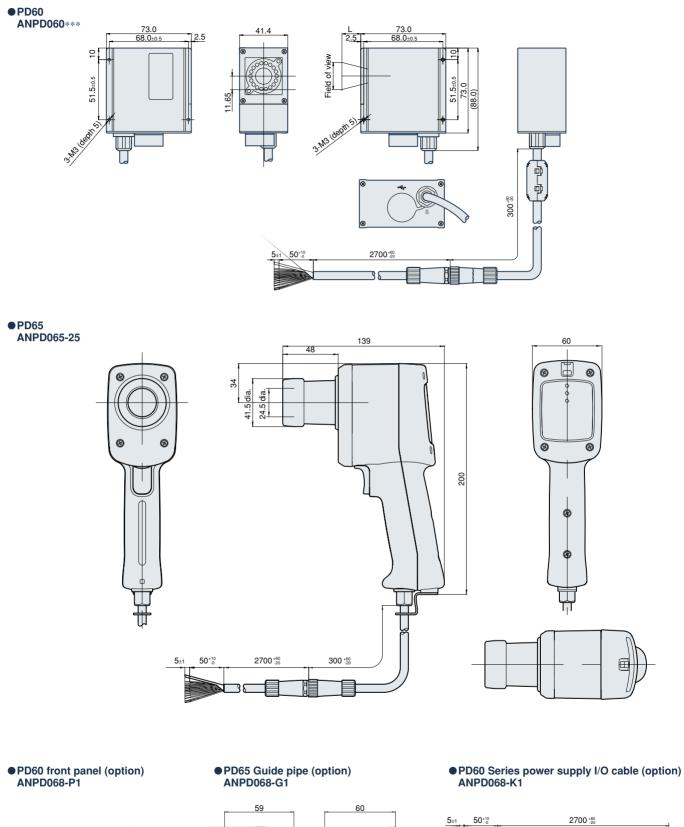
	Item	Specification			
		PD60		PD65	
Detection Capability		5 or more pixels per cell			
Total processing time		30 ms to 200 ms			
No. of Reg	jistered Items	7 types			
Type Regi	stration Method	Teaching [settings related to codes to be decoded]			
Serial					
		I/O Command Trigger		input, type switching (types 1 to 7)	
	Input	Teaching Command	Exposure time setting, and code setting (QR codes, data matrix)		
	Output	Readability, readouts, error correction rate, and error output			
Parallel					
	Input	Trigger input, type switching (types 1 to 7) mode switching (teaching/RUN)			
	Output	Evaluation result (OK/NG), READY, Alarm			

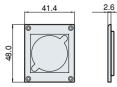
* The total processing time from receiving the trigger input to output varies with the exposure time and matrix size.

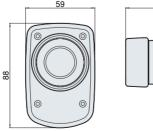
●2D Code Reading

Item			Specification		
			PD60	PD65	
Readable code type	QR code	Model	Model 1 and Model 2		
cone type		Matrix	Model 1: 21 x 21 cells to 49 x 49 cells (Ver. 1 to 8)		
		size	Model 2: 21 x 21 cells to 49 x 49 cells (Ver. 1 to 8)		
		Error correction level	L (7%), M (15%), Q (25%), H (30%)		
		Supports black/white reversed codes, horizontally-flipped codes, and dots.			
		The model, matrix size, and the error correction level are automatically identified.			
	Data matrix (ECC200)	Matrix size	Square symbol: 10 x 10 cells to 44 x 44 cells matrix		
			Rectangular symbol: 8 x 18 cells, 8 x 32 cells, 12 x 26 cells, 12 x 36 cells,16 x 36 cells, 16 x 48 cells		
		Supports black/white reversed codes, horizontally-flipped codes, and dots.			
		The matrix size is automatically identified.			

Dimensions (Unit: mm)







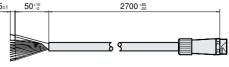


Image Processing Device Lineup

MICRO-IMAGECHECKER PV310

Ultra high-speed, gray scale image processing Full set of interfaces with CompactFlash card and Ethernet





Character recognition & character checker type



MICRO-IMAGECHECKER A110

Multi-checker V2 series Compact-size, gray scale image processing (1-camera type)

2D Code Reading Sensor PD50

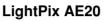
High accuracy, easy operation For 2D code reading



Color and gray scale image processing Full set of interfaces with CF card and Ethernet

MICRO-IMAGECHECKER A210

Multi-checker V2 series Compact-size, gray scale image processing (2-camera type)



Visual sensor with lights, camera and CPU integrated into one unit Color area/color discrimination/color and pattern matching/edge detection/apex detection/size measurement



2D Code Reading Sensor PD60/PD65

Highly accurate, simple operation, IP67G For reading stamped direct marking 2D codes.





These materials are printed on ECF pulp. These materials are printed with earth-friendly vegetable-based (soybean oil) ink



Matsushita Electric Works, Ltd.

Automation Controls Business Unit

- Head Office: 1048, Kadoma, Kadoma-shi, Osaka 571-8686, Japan
- Telephone: +81-6-6908-1050 Facsimile: +81-6-6908-5781 http://www.nais-e.com/



All Rights Reserved © 2006 COPYRIGHT Matsushita Electric Works, Ltd.

PD60/PD65

Please contact