

3-terminal filters


For automotive general use

YFF-AC series

YFF18AC YFF21AC

1608 [0603 inch] Feed through filter 2012 [0805 inch] Feed through filter

* Dimensions Code JIS[EIA]





REMINDERS FOR USING THESE PRODUCTS

Before using these products, be sure to request the delivery specifications.

SAFETY REMINDERS

Please pay sufficient attention to the warnings for safe designing when using this products.

⚠ REMINDERS

The products listed in this specification are intended for use in automotive applications under normal operation and usage conditions.
 The products are not designed or warranted to meet the requirements of the applications listed below, whose performance and/or quality requires a more stringent level of safety or reliability, or whose failure, malfunction or defect could cause serious damage to society, person or property.

Please understand that we are not responsible for any damage or liability caused by use of the products in any of the applications below or for any other use exceeding the range or conditions set forth in this specification sheet. If you intend to use the products in the applications listed below or if you have special requirements exceeding the range or conditions set forth in this specification, please contact us.

- (1) Aerospace/aviation equipment
- (2) Transportation equipment (electric trains, ships, etc.)
- (3) Medical equipment (excepting Pharmaceutical Affairs Law classification Class1,2)
- (4) Power-generation control equipment
- (5) Atomic energy-related equipment
- (6) Seabed equipment
- (7) Transportation control equipment

- (8) Public information-processing equipment
- (9) Military equipment
- (10) Electric heating apparatus, burning equipment
- (11) Disaster prevention/crime prevention equipment
- (12) Safety equipment
- (13) Other applications that are not considered general-purpose applications

When designing your equipment even for general-purpose applications, you are kindly requested to take into consideration securing protection circuit/device or providing backup circuits in your equipment.

In addition, although the products listed in this specification are intended for use in automotive applications as described above, they are not prohibited to use in general electronic equipment, whose performance and/or quality doesn't require a more stringent level of safety or reliability, or whose failure, malfunction or defect could not cause serious damage to society, person or property. Therefore, the description of this caution will be applied, when the products are used in general electronic equipment under a normal operation and usage conditions.

- 2. We may modify products or discontinue production of a product listed in this catalog without prior notification.
- 3. We provide "Delivery Specification" that explain precautions for the specifications and safety of each product listed in this catalog. We strongly recommend that you exchange these delivery specifications with customers that use one of these products.
- 4. If you plan to export a product listed in this catalog, keep in mind that it may be a restricted item according to the "Foreign Exchange and Foreign Trade Control Law". In such cases, it is necessary to acquire export permission in harmony with this law.
- 5. Any reproduction or transferring of the contents of this catalog is prohibited without prior permission from our company.
- 6. We are not responsible for problems that occur related to the intellectual property rights or other rights of our company or a third party when you use a product listed in this catalog. We do not grant license of these rights.
- 7. This catalog only applies to products purchased through our company or one of our company's official agencies. This catalog does not apply to products that are purchased through other third parties.



3-terminal filters

For automotive general use

Overview of the YFF-AC series









SERIES OVERVIEW

TDK 3-terminal feed through filter_YFF-AC series is a product which has feed through structure that the direct current goes through inside the component. This structure makes the distance from the product to GND shorter and reduces the ESL. Parallel effect by GND electrodes at both sides provides low ESL.

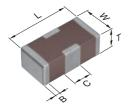
FEATURES

- Small and high-performance EMC components for automotive applications. And good attenuation characteristic in wide bandwidth.
- Very effective for the decoupling use. The number of decoupling MLCCs can be decreased because the impedance is lower than 2terminal MLCC.
- · AEC-Q200 compliant.

APPLICATIONS

EMC countermeasure and decoupling use in power lines for automotive applications such as ADAS, Autonomous driving system, ECUs, atc.

SHAPE & DIMENSIONS



L	Body length
W	Body width
Т	Body height
В	Terminal width
С	GND terminal width

^{*}See P-5 to P-6 for details of each dimension.

■ PRODUCT STRUCTURE



The feed through structure that the direct current goes through inside the component.

This structure makes the distance from the product to GND shorter and reduces the ESL. Parallel effect by GND electrodes at both sides provides low ESL.

RoHS Directive Compliant Product: See the following for more details. https://product.tdk.com/info/en/environment/rohs/index.html

EMC Components



CATALOG NUMBER CONSTRUCTION

YFF	18	AC	0J	105	M	Т	0Y		Ε	
(1)	(2)	(3)	(4)	(5)	(6)	(7)	(8)	(9)	(10)	

(1) Series

(2) Dimensions L x W (mm)

Code	EIA	Length	Width	Terminal width
18	0603	1.60	0.80	0.25
21	0805	2.00	1.25	0.30

(3) Product internal code

Symbol	Description
AC	For automotive general use

(4) Rated voltage (DC)

Code	Voltage (DC)
0J	6.3V
1C	16V
1E	25V
1H	50V

(5) Nominal capacitance (pF)

The capacitance is expressed in three digit codes and in units of pico Farads (pF). The first and second digits identify the first and second significant figures of the capacitance. The third digit identifies the multiplier.

(Example)101 = 100pF
$$222 = 2,200pF \\ 105 = 1,000,000pF = 1.0\mu F$$

(6) Capacitance tolerance

Code	Tolerance	
M	±20%	

(7) Packaging style

Code	Style	
Т	Taping	

(8) Internal code

Code	Description
0Y	TDK internal code

(9) Reel size (mm)

Code	Size	
0	ø178	
9	ø330	

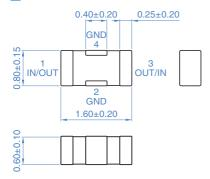
(10) Internal electrode

Code	Description
E, N	Ni

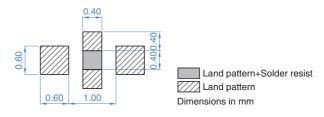


YFF-AC series YFF18AC type (Feed through filter)

SHAPE & DIMENSIONS



■ RECOMMENDED LAND PATTERN



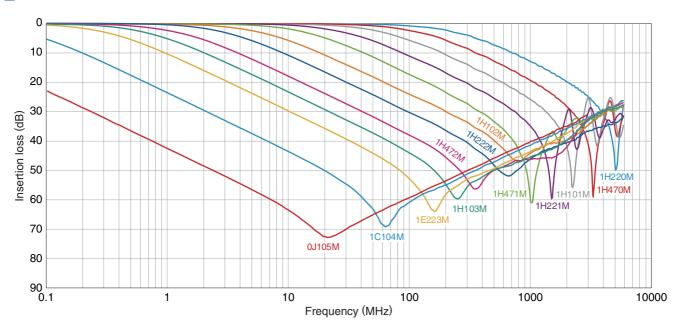
ELECTRICAL CHARACTERISTICS

□ CHARACTERISTICS SPECIFICATION TABLE

Cutoff Insertion loss frequency 30dB bandwidth (MHz) (MHz)		Rated voltage Edc (V)	Rated current ldc (A)	Operating temperature range (°C)	Storage temperature range (After mount) (°C)	Part No.*	
0.1	0.23	3 to 3000	6.3	2	-55 to 125	-55 to 125	YFF18AC0J105MT0Y ☐ E
0.1	2	to 4000	16	1	-55 to 125	-55 to 125	YFF18AC1C104MT0Y ☐ N
0.3	10	to 3000	25	1	-55 to 125	-55 to 125	YFF18AC1E223MT0Y ☐ N
0.6	20	to 3000	50	1	-55 to 125	-55 to 125	YFF18AC1H103MT0Y ☐ N
1	40	to 3000	50	1	-55 to 125	-55 to 125	YFF18AC1H472MT0Y ☐ N
2	90	to 3000	50	1	-55 to 125	-55 to 125	YFF18AC1H222MT0Y ☐ N
6	200	to 3000	50	1	-55 to 125	-55 to 125	YFF18AC1H102MT0Y ☐ N
10	400	to 6000	50	1	-55 to 125	-55 to 125	YFF18AC1H471MT0Y ☐ N
20	800	to 6000	50	1	-55 to 125	-55 to 125	YFF18AC1H221MT0Y ☐ N
60	1500	to 6000	50	1	-55 to 125	-55 to 125	YFF18AC1H101MT0Y ☐ N
100	2000	to 6000	50	1	-55 to 125	-55 to 125	YFF18AC1H470MT0Y ☐ N
200	4000	to 6000	50	1	-55 to 125	-55 to 125	YFF18AC1H220MT0Y ☐ N

^{*} The part numbers are TDK's standard specification products.

INSERTION LOSS VS. FREQUENCY CHARACTERISTICS



Please be sure to request delivery specifications that provide further details on the features and specifications of the products for proper and safe use. Please note that the contents may change without any prior notice due to reasons such as upgrading.

^{*} Make sure to connect the GND terminal of this product and the GND of the mounting circuit board by using through holes so that the distance between them is the shortest.

<sup>*

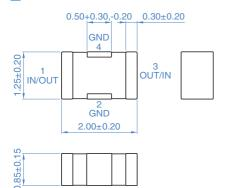
:</sup> Please specify reel size code, 0 (ø178) or 9 (ø330)



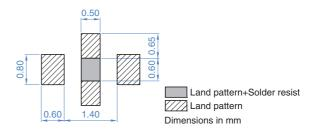
YFF-AC series

YFF21AC type (Feed through filter)

SHAPE & DIMENSIONS



RECOMMENDED LAND PATTERN



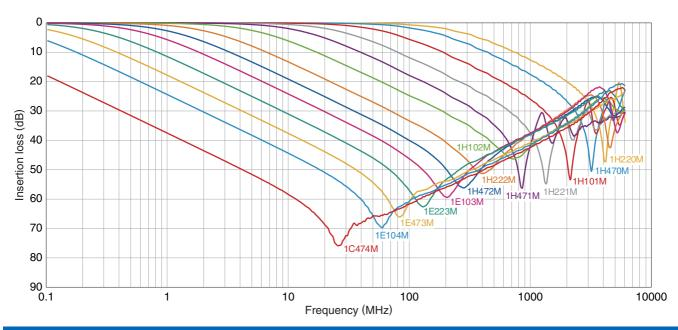
ELECTRICAL CHARACTERISTICS

CHARACTERISTICS SPECIFICATION TABLE

Cutoff Insertion loss frequency 30dB bandwidth (MHz) (MHz)		Rated voltage Edc (V)	Rated current Idc (A)	Operating temperature range (°C)	Storage temperature range (After mount) (°C)	Part No.*	
0.1	0.4	to 3000	16	1	-55 to 125	-55 to 125	YFF21AC1C474MT0Y ☐ N
0.1	2	to 2500	25	1	-55 to 125	-55 to 125	YFF21AC1E104MT0Y ☐ N
0.1	5	to 2000	25	1	-55 to 125	-55 to 125	YFF21AC1E473MT0Y ☐ N
0.2	10	to 2000	25	1	-55 to 125	-55 to 125	YFF21AC1E223MT0Y ☐ N
0.5	20	to 2000	25	0.4	-55 to 125	-55 to 125	YFF21AC1E103MT0Y ☐ N
1	40	to 2000	50	0.4	-55 to 125	-55 to 125	YFF21AC1H472MT0Y ☐ N
2	70	to 2000	50	0.4	-55 to 125	-55 to 125	YFF21AC1H222MT0Y ☐ N
5	200	to 2000	50	0.4	-55 to 125	-55 to 125	YFF21AC1H102MT0Y ☐ N
10	400	to 5000	50	1	-55 to 125	-55 to 125	YFF21AC1H471MT0Y ☐ N
20	700	to 5000	50	1	-55 to 125	-55 to 125	YFF21AC1H221MT0Y ☐ N
50	1000	to 5000	50	1	-55 to 125	-55 to 125	YFF21AC1H101MT0Y ☐ N
100	2000	to 5000	50	1	-55 to 125	-55 to 125	YFF21AC1H470MT0Y ☐ N
200	3000	to 5000	50	1	-55 to 125	-55 to 125	YFF21AC1H220MT0Y ☐ N

^{*} The part numbers are TDK's standard specification products.

INSERTION LOSS VS. FREQUENCY CHARACTERISTICS



Please be sure to request delivery specifications that provide further details on the features and specifications of the products for proper and safe use. Please note that the contents may change without any prior notice due to reasons such as upgrading.

Make sure to connect the GND terminal of this product and the GND of the mounting circuit board by using through holes so that the distance between them is the shortest.

^{* :} Please specify reel size code, 0 (ø178) or 9 (ø330)