

date 11/03/2016

page 1 of 4

MODEL: CMC-9745-44P | DESCRIPTION: ELECTRET CONDENSER MICROPHONE

FEATURES

- omnidirectional
- pin mount
- 3 Vdc operating voltage





SPECIFICATIONS

narameter	conditions / description	min	turn	may	units
parameter	conditions/description	min	typ	max	units
directivity	omnidirectional				
sensitivity (S)	f = 1 kHz, 1 Pa, 0 dB = 1 V/Pa	-47	-44	-41	dB
standard operating voltage (Vs	5)		3		Vdc
max operating voltage				10	Vdc
output impedance (Zout)	f = 1 kHz, 1 Pa		2.2		kΩ
sensitivity reduction (ΔS-Vs)	$f = 1 \text{ kHz}, 1 \text{ Pa, Vs} = 3.0 \sim 2.0 \text{ Vdc}$		-3		dB
frequency (f)		20		20,000	Hz
current consumption (IDSS)	$Vs = 3.0 Vdc$, $RL = 2.2 k\Omega$			0.5	mA
signal to noise ratio (S/N)	f = 1 kHz, 1 Pa, A-weighted		60		dBA
dimensions	Ø9.7 x 4.5				mm
material	Al				
terminal	pin type				
weight				0.8	g
operating temperature		-20		70	°C
storage temperature		-20		70	°C
RoHS	2011/65/EU				

Notes:

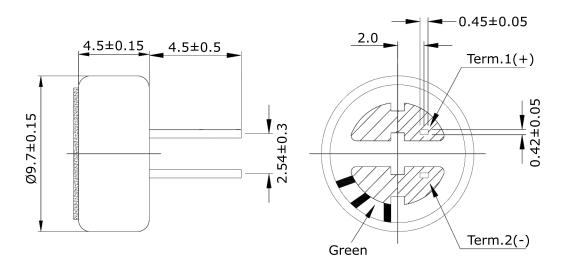
SOLDERABILITY

parameter	conditions/description	min	typ	max	units
hand soldering	for maximum 2 seconds	310	320	330	°C

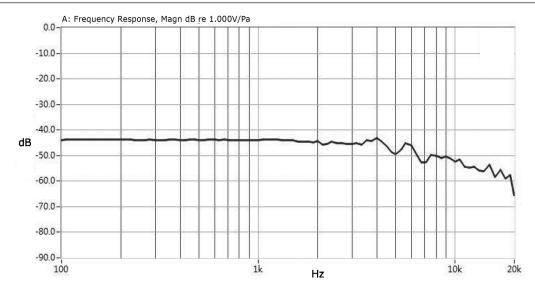
^{1.} We use the "Pascal (Pa)" indication of sensitivity as per the recomendation of I.E.C. (International Electrotechnical Commission). The sensitivity of "Pa" will increase

²⁰ dB compared to the "ubar" indication. Example: -60 dB (0 dB = 1 V_0) 40 dB (1 V_0) 2. All specifications measured at 5~35°C, humidity at 45~85%, under 86~106 kPa pressure, unless otherwise noted.

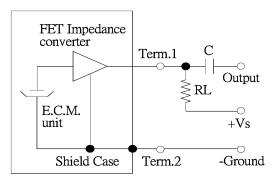
units: mm



FREQUENCY RESPONSE CURVE



MEASUREMENT CIRCUIT

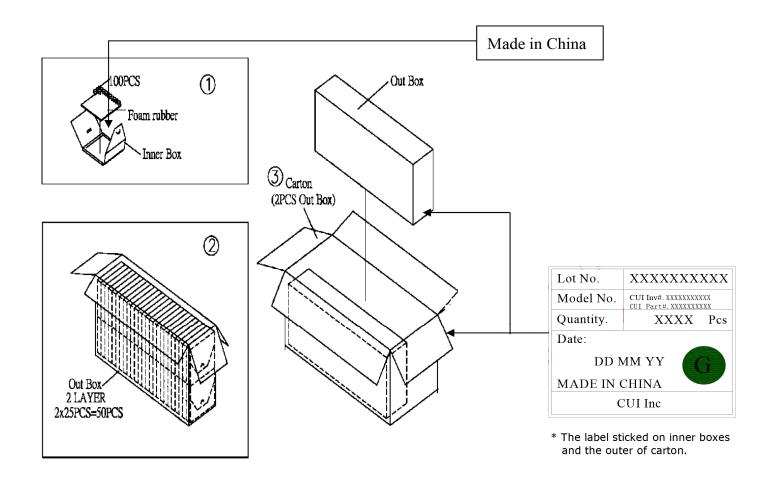


 $RL = 2.2 k\Omega$ $C = 1 \mu F$

PACKAGING

units: mm

Inner Box Size: 100 x 100 x 15 mm Outer Box Size: 385 x 110 x 215 mm Carton Box Size: 400 x 240 x 230 mm Inner Box QTY: 100 pcs per box Outer Box QTY: 5,000 pcs per box Carton Box QTY: 10,000 pcs per box



REVISION HISTORY

rev.	description	date
1.0	initial release	11/03/2016

The revision history provided is for informational purposes only and is believed to be accurate.



Headquarters 20050 SW 112th Ave. Tualatin, OR 97062 **800.275.4899**

Fax 503.612.2383 **cui**.com techsupport@cui.com

CUI offers a one (1) year limited warranty. Complete warranty information is listed on our website.

CUI reserves the right to make changes to the product at any time without notice. Information provided by CUI is believed to be accurate and reliable. However, no responsibility is assumed by CUI for its use, nor for any infringements of patents or other rights of third parties which may result from its use.

CUI products are not authorized or warranted for use as critical components in equipment that requires an extremely high level of reliability. A critical component is any component of a life support device or system whose failure to perform can be reasonably expected to cause the failure of the life support device or system, or to affect its safety or effectiveness.