




## Prestta™ WLAN Embedded Antenna

2.4/4.9/5.2/5.8 GHz (802.11 a/b/g/n + Japan)



Ethertronics' Prestta series of Isolated Magnetic Dipole™ (IMD) trace antennas address the challenges facing today's product designers. IMD's high performance and isolation characteristics offer better connectivity and minimal interference.

IMD antennas can be used in a variety of devices:

- Notebook Computers
- Access Points
- WiFi enabled Televisions & Monitors

## TECHNOLOGY ADVANTAGES



#### Stays in Tune

IMD antenna technology provides superior RF field containment, resulting in less interaction with surrounding components. Ethertronics IMD antennas resist de-tuning; providing a robust radio link regardless of the usage position.

Prestta WLAN antennas use patented IMD technology in a trace configuration to provide high performance. IMD antennas requires a smaller design keep-out area, carry lower program development risk which yields a quicker time-to-market, without sacrificing RF performance.



## **KEY BENEFITS**

## **DESIGN ADVANTAGES**

#### **Ouicker Time-to-Market**

By optimizing antenna size, performance and emissions, customer and regulatory specifications are more easily met.

#### **Greater Flexibility**

- Ethertronics' first-in-class IMD technology enables you to develop concept designs that are more advanced and that deliver superior performance in receptioncritical applications.
- Multiple cable lengths to fit a variety of devices.
   RoHS Compliant
- Ethertronics' antennas are fully compliant with the European RoHS Directive 2002/95/EC.

## **END USER ADVANTAGES**

# Unique Form Factors Support Advanced Industrial Designs

 Smaller, more efficient IMD embedded antennas break through restrictive design rules and provide new freedom in component placement.

## Superior Range & Signal Strength

Better antenna function means longer range and greater sensitivity to critically precise signals—delivering greater customer satisfaction while building brand loyalty.

## **SERVICE AND SUPPORT**

#### **Extensive RF Experience**

 Our WLAN antennas are supported by documentation, and when needed, by the expertise of RF engineers who have integrated hundreds of antenna designs into wireless devices.

#### Global Operations & Design Support

• Ethertronics' global operations supports an integrated network of design centers that can take projects from concept to production.

## PRODUCT: WLAN a/b/g/n + Japan - P/N 9000129 & 9000130

# Ethertronics' Internal (Embedded) Antenna Specifications. Below are the typical specs for a WLAN application.

## **Electrical Specification**

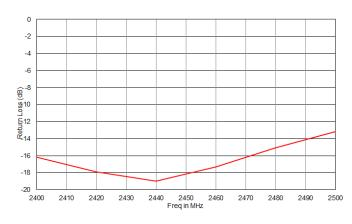
Typical Characteristics (In reference device housing made of PC/ABS plastic)

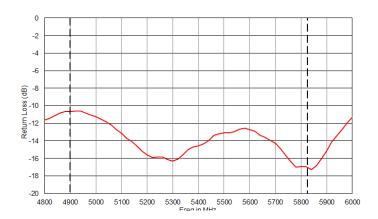
WLAN a/b/g/n + Japan Antenna (GHz)	2.390-2.490 b, g	4.900-5.100 Japan	5.150-5.350 a	<b>5.35-5.90</b> a
Peak Gain in dBi	2.0	4.0	5.0	6.0
Efficiency	65%	72%	72%	65%
Return Loss in dB	< -10.0	< -10.0	< -10.0	< -10.0
Feed Point Impedance	50 Ω unbalanced (other if required)			

## **Mechanical Specification**

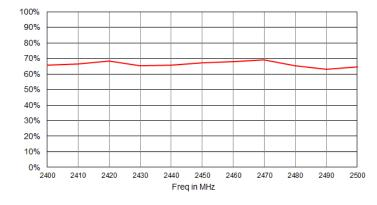
Dimensions	42.0 x 8.0 x 0.8 mm		
Weight	0.4 g		
Cable / Connector	U.fl Connector, 1.13mm diameter coaxial cable.		
Cable Length	100mm cable		
Main Antenna Substrate	P/N 9000129: Based on PCB substrate P/N 9000130: Based on FPC substrate		

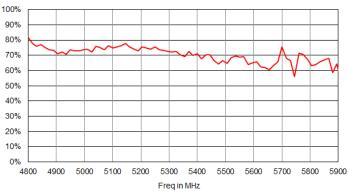
## Return Loss in dB





## Efficiency in %





## PRODUCT: WLAN a/b/g/n + Japan - P/N 9000129 & 9000130

Ethertronics' Internal (Embedded) Antenna Specifications.

Below are the typical specs for a WLAN application.

