

**date** 12/12/2016

page 1 of 4

SERIES: SJ2-359X-SMT | DESCRIPTION: AUDIO JACK

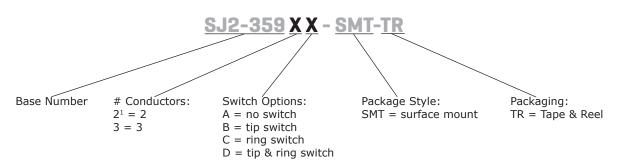
### **FEATURES**

- multiple switch configurations
- right angle
- reflow solder compatible
- surface mount





## **PART NUMBER KEY**



Note: 1. 2 conductor option only available with tip switch

## **SPECIFICATIONS**

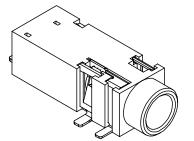
parameter	conditions/description	min	typ	max	units
rated input voltage			12		Vdc
rated input current				1	А
contact resistance <sup>2</sup>	between terminal and mating plug between terminal in a closed circuit			50 30	mΩ mΩ
insulation resistance	at 500 Vdc	100			MΩ
voltage withstand	for 1 minute			500	Vac
insertion/withdrawal force		0.3		3	kg
operating temperature		-25		85	°C
life	at a rate of 24 cycles/minute		5,000		cycles
flammability rating	UL94V-0				
RoHS	2011/65/EU				

Note:

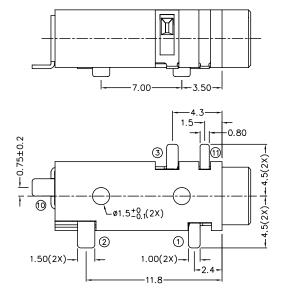
- 2. When measured at a current of less than 100 mA/1 kHz
- 3. All specifications measured at 10~35°C, humidity at 45~85%, under standard atmospheric pressure, unless otherwise noted.

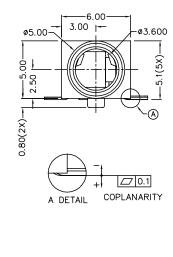
# **MECHANICAL DRAWING**

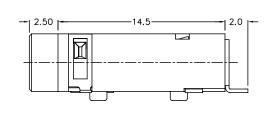
units: mm tolerance:  $X.X \pm 0.2 mm$  $X.XX \pm 0.10 mm$  $X.XXX \pm 0.050 \text{ mm}$ PCB: ±0.05 mm

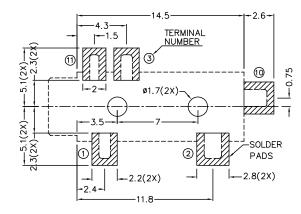


	MATERIAL	PLATING
terminal 1	copper alloy	silver
terminal 2	copper alloy	silver
terminal 3	copper alloy	silver
terminal 10	brass	silver
terminal 11	copper alloy	silver
plastic	PA10T	

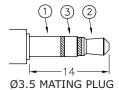








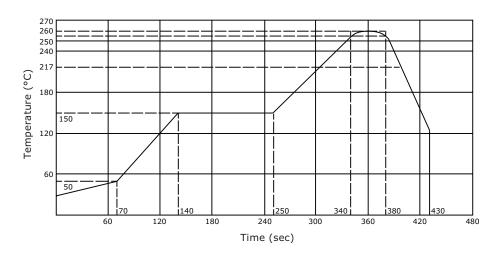
Recommended PCB Layout Top View



Model No.	SJ2-3592B-SMT	SJ2-3593A-SMT	SJ2-3593B-SMT	SJ2-3593C-SMT	SJ2-3593D-SMT	
Schematic	010	01	01 03 010 02	01 03 011 02	01 03 011 010 02	
PIN						
1	sleeve	sleeve	sleeve	sleeve	sleeve	
2	tip	tip	tip	tip	tip	
3	NP	ring	ring	ring	ring	
10	tip switch	NP	tip switch	NP	tip switch	
11	NP NP NP ring switch		ring switch	ring switch		

# **SOLDERABILITY**

parameter	conditions/description	min	typ	max	units
reflow soldering	see reflow profile	255	260	265	°C

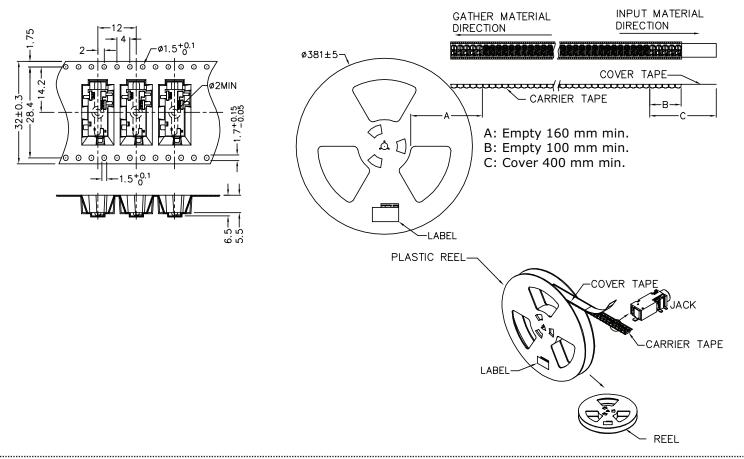


## **PACKAGING**

units: mm

Reel Size: Ø381 mm

Reel QTY: 1,000 pcs per reel



### **REVISION HISTORY**

rev.	description	date
1.0	initial release	12/12/2016

The revision history provided is for informational purposes only and is believed to be accurate.



Headquarters 20050 SW 112th Ave. Tualatin, OR 97062 800.275.4899

Fax 503.612.2383 cui.com techsupport@cui.com

CUI offers a one (1) year limited warranty. Complete warranty information is listed on our website.

CUI reserves the right to make changes to the product at any time without notice. Information provided by CUI is believed to be accurate and reliable. However, no responsibility is assumed by CUI for its use, nor for any infringements of patents or other rights of third parties which may result from its use.