


Four-Channel ESD Suppressor PolySurg™ 42510ESDA-TR1









Description

The Eaton PolySurg™ 42510ESDA four-channel array ESD suppressor protects sensitive electronic circuits from the threat of electrostatic discharge (ESD) without distorting data signals. This protection is a result of its ultra-low capacitance (0.1pF typical) that is well suited for HDMI ESD protection applications.

Features

- Halogen free, lead free and RoHS compliant for global applications
- Ultra-low capacitance (0.1pF typical) ideally suited for protecting high speed data applications
- Provides ESD protection with fast response time (<1ns) allowing equipment to pass the IEC 61000-4-2 Level 4 test
- Four (4) channel array
- Zero signal distortion
- Low leakage current (<0.01µA typical)

Applications

Applied to a high speed signal interface, the 42510ESDA protects:

- Digital video equipment
- Mobile phone
- GPS Antenna
- Bluetooth communication equipment antenna circuit
- IEEE-1394
- DVI
- HDMI

Part Numbering System:	4	<u>2510</u>	ESDA-	<u>TR1</u>
Four channel SIN 1 chip 2.5x1.0mm footprint size				
ESDA ESD SuppressorTape and reel packaging code -				

Packaging

 Supplied in tape and reel packaging, 5000 parts per seven inch (178mm) reel per EIA Standard 481-1

Ordering Information

Catalog Number	Description
42510ESDA-TR1	5000 suppressors in paper tape on a 7 inch (178mm) reel

Electrical Specifications				
Characteristic	Value/Range			
Rated Voltage (max)	12V			
Leakage Current (max @ 12Vdc)	0.01μΑ			
Trigger Voltage (Vt)	300V Typical			
Clamping Voltage (V _C)	30V Typical			
Capacitance (Cp) @1MHz*	0.1pF Typical			
Response Time	<1ns			
ESD Voltage Capability, IEC 61000-4-2 Contact Discharge Mode	8kV			
ESD Voltage Capability, IEC 61000-4-2 Air Discharge Mode	15kV			
ESD Withstand Pulses	100 Times Minimal			

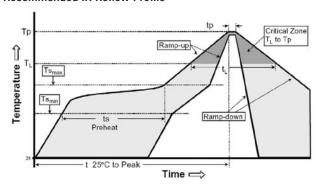
^{*} Note, Capacitance measured with 1V_{rms}

Environmental Specifications					
Characteristic	Value				
Load Humidity	+85°C/90%RH with rated voltage for 1000 hrs				
Thermal Shock	-40°C to +85°C, 30 minute cycle, 5 cycles				
Moisture Resistance Test	J-STD-020 Standard: Level 2				
Worstard Hosistaride Tost	(1 year floor life under 30°C/65%RH conditions				
Operating Temperature Range	-40°C to +85°C (-40°F to 185°F)				
Storage Temperature Range	-55°C to +125°C (-67°F to +257°F)				

Soldering Recommendations

- Compatible with lead and lead-free solder reflow processes
- Hand soldering soldering tip should not directly touch part -280°C max for 3 sec. max
- Peak reflow temperatures and durations:
 - IR Reflow = 260°C max for 20 sec. max
 - Wave Solder = 260°C max for 10 sec. max

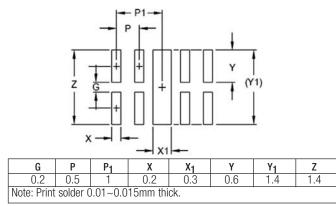
Recommended IR Reflow Profile



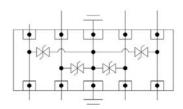
Design Considerations

- Follow the soldering recommendations to avoid deforming product
- Do not use high temperature, high humidity or corrosive atmospheres (sulfide and chloride gas) that could damage the solderability
- Moisture Sensitivity Level (MSL) according to J-STD-020 standard: Level 2 (Floor Life 1 year under <30°C/65%RH conditions)
- Solderability requirement according to IPC/JEDEC J-STD-002C, Test D, Test B1
- Use Sn/Ag/Cu (96.5/3.0/0.5) or equivalent solder and activated flux #5 or equivalent.

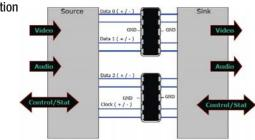
Recommended Pad Layout - mm



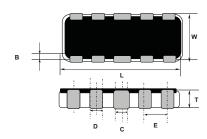
Circuit Schematic



HDMI Application

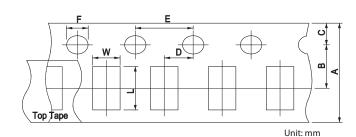


Dimensions - mm



В	С	D	Е	L	T	W
0.2	0.3	0.2	0.5	2.5	0.5	1.0
±0.1	±0.05	±0.05	±0.05	±0.1	±0.1	±0.1

Tape and Reel Packaging Specifications - mm



	Α	В	С	D	E	F	L	W
Г	8.00	3.50	1.75	2.00	4.00	1.50	2.90	1.40
	±0.30	±0.05	±0.10	±0.05	±0.10	±0.10	±0.20	±0.20

The only controlled copy of this Data Sheet is the electronic read-only version located on the Eaton Network Drive. All other copies of this document are by definition uncontrolled. This bulletin is intended to clearly present comprehensive product data and provide technical information that will help the end user with design applications. Eaton reserves the right, without notice, to change design or construction of any products and to discontinue or limit distribution of any products. Eaton also reserves the right to change or update, without notice, any technical information contained in this bulletin. Once a product has been selected, it should be tested by the user in all possible applications.

Life Support Policy: Eaton does not authorize the use of any of its products for use in life support devices or systems without the express written approval of an officer of the Company. Life support systems are devices which support or sustain life, and whose failure to perform, when properly used in accordance with instructions for use provided in the labeling, can be reasonably expected to result in significant injury to the user.



© 2017 Eaton

0810 BU-SB10816 Page 2 of 2 Data Sheet 4378