

### **TECHNICAL DATA SHEET**

**Description**: Direct Mount LPT Style

Antenna 698-2700 MHz, U.FL/SMA(M)

**PART NUMBER: W1978/W1979** 



W1978

W1979

## Features:

- LTE Monopole antenna
- 698-2700MHz
- Direct mount with coax feed
- Polarization: Vertical
- Pattern: Omni in H-plane
- Gain: 1.4 / 2.7 / 3.5dBi
- IP67
- Height 77.2mm / 3.04 inch

## **Applications:**

- LTE Radio systems
- Public Safety
- Metering
- Transportation, logistics
- Vehicular use

All dimensions are in mm / inches

Issue: 1729

In the effort to improve our products, we reserve the right to make changes judged to be necessary. CONFIDENTIAL AND PROPRIETARY INFORMATION

This document contains confidential and proprietary information of Pulse Electronics, Inc. (Pulse) and is protected by copyright, trade secret and other state and federal laws. Its receipt or possession does not convey any rights to reproduce, disclose its contents, or to manufacture, use or sell anything it may describe. Reproduction, disclosure or use without specific written authorization of Pulse is strictly forbidden. For more information:

Pulse Worldwide Headquarters 15255 Innovation Drive #100 San Diego, CA 92128 USA Tel:1-858-674-8100 Pulse/Larsen Antennas 18110 SE 34<sup>th</sup> St Bldg 2 Suite 250 Vancouver, WA 98683 USA Tel: 1-360-944-7551 Europe Headquarters Pulse GmbH & Do, KG Zeppelinstrasse 15 Herrenberg, Germany Tel: 49 7032 7806 0 Pulse (Suzhou) Wireless Products Co, Inc. 99 Huo Ju Road(#29 Bldg,4<sup>th</sup> Phase Suzhou New District Jiangsu Province, Suzhou 215009 PR China Tel: 86 512 6807 9998



#### TECHNICAL DATA SHEET

**Description**: Direct Mount LPT Style Antenna 698-2700 MHz, U.FL/SMA(M)

**PART NUMBER: W1978/W1979** 

# **ELECTRICAL SPECIFICATIONS**

Antenna type	Monopole (All electrical performance measured		
	with antenna centered on 12"x12" gi	red on 12"x12" ground plane)	
Frequency	698-960/1710-2170/2300-2700	MHz	
Nominal Impedance	50	Ω	
VSWR(698-960)	2.5:1	Max	
VSWR(1710-2700)	2:1	Max	
Peak Gain(698-960, typical)	1.4	dBi	
Peak Gain(1710-2170, typical)	2.7	dBi	
Peak Gain(2300-2700,typical)	3.5	dBi	
Efficiency (all band typical)	60	%	
Polarization	Vertical		
HPBW Horizontal Plane @0° EL	360	0	
HPBW Vertical Plane (698-960)	66	° Avg	
HPBW Vertical Plane (1710-2170)	48	° Avg	
HPBW Vertical Plane (2300-2700)	43	° Avg	
Power withstanding	10	W	
Mounting	Direct mount		



#### **TECHNICAL DATA SHEET**

**Description**: Direct Mount LPT Style

Antenna 698-2700 MHz, U.FL/SMA(M)

**PART NUMBER: W1978/W1979** 

## **MECHANICAL SPECIFICATIONS**

Overall Length with cable 795.6mm

Weight W1978:98.4g/W1979:117.6g

Antenna Color / Radome Material Gray/ PC+ Polyester blend

Connector type W1978:U.FL/W1979:SMA Male)

Cable type W1978:1.37/W1979: RG174

Cable length 700mm

## **ENVIRONMENTAL SPECIFICATIONS**

Operating Temperature -40/+85° C

Storage Temperature -40/+85° C

Ingress Protection IP67

Wind-loading 165m/h

RoHS Compliant Yes





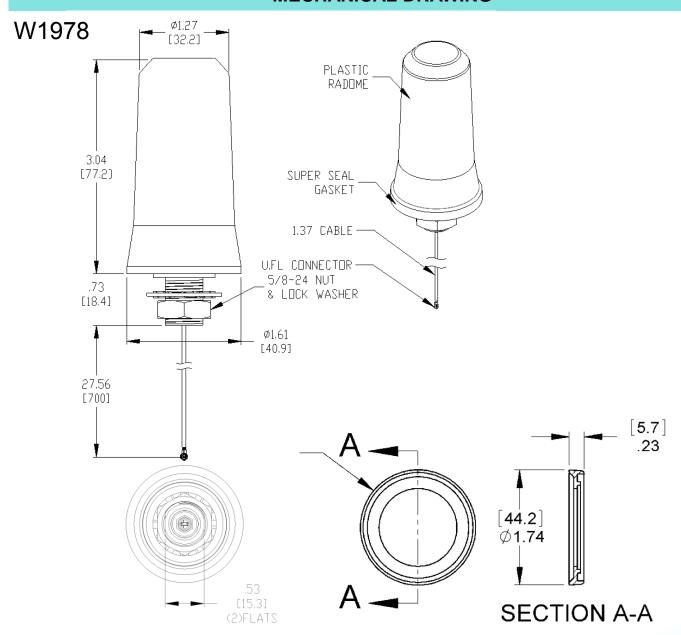
#### **TECHNICAL DATA SHEET**

**Description**: Direct Mount LPT Style

Antenna 698-2700 MHz, U.FL/SMA(M)

**PART NUMBER: W1978/W1979** 

## **MECHANICAL DRAWING**







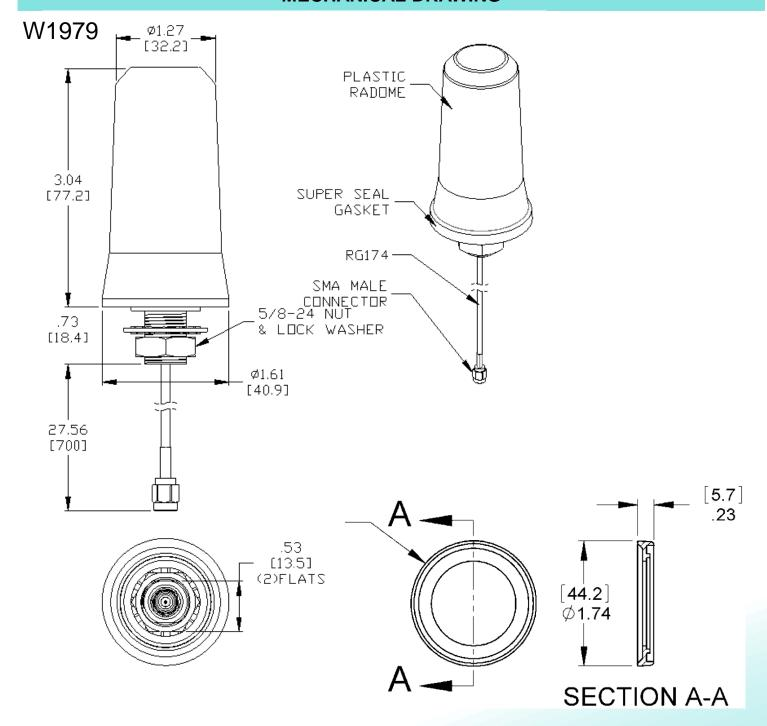
### TECHNICAL DATA SHEET

**Description**: Direct Mount LPT Style

Antenna 698-2700 MHz, U.FL/SMA(M)

**PART NUMBER: W1978/W1979** 

## **MECHANICAL DRAWING**









#### **TECHNICAL DATA SHEET**

**Description**: Direct Mount LPT Style Antenna 698-2700 MHz, U.FL/SMA(M)

**PART NUMBER: W1978/W1979** 

## **MECHANICAL DRAWING**

Item	Part Number	Description
1	W1978	Band 698-960/1710-2170/2300-2700 MHz with .7 meter cable assembly with U.FI
2	W1979	Band 698-960/1710-2170/2300-2700 MHz with .7 meter cable assembly with SMA



#### **TECHNICAL DATA SHEET**

**Description**: Direct Mount LPT Style Antenna 698-2700 MHz, U.FL/SMA(M)

**PART NUMBER: W1978/W1979** 

## **TEST SETUP**

All electrical performance measured with antenna centered on 12"x12" ground plane



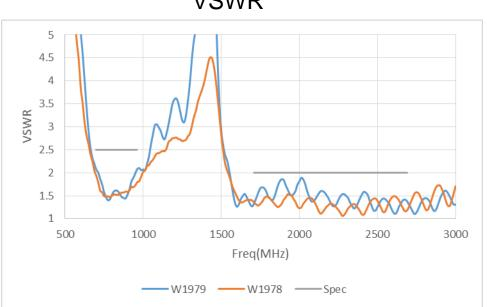
#### TECHNICAL DATA SHEET

**Description**: Direct Mount LPT Style Antenna 698-2700 MHz, U.FL/SMA(M)

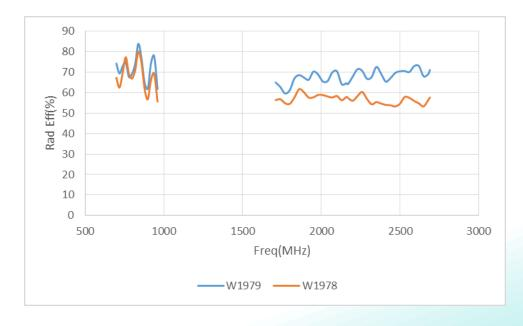
**PART NUMBER: W1978/W1979** 

### **CHARTS**

## **VSWR**



# Radiation Efficiency









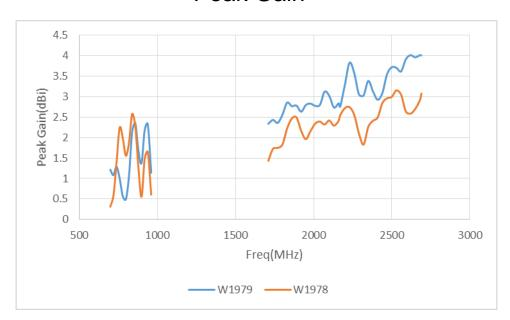
#### TECHNICAL DATA SHEET

**Description**: Direct Mount LPT Style Antenna 698-2700 MHz, U.FL/SMA(M)

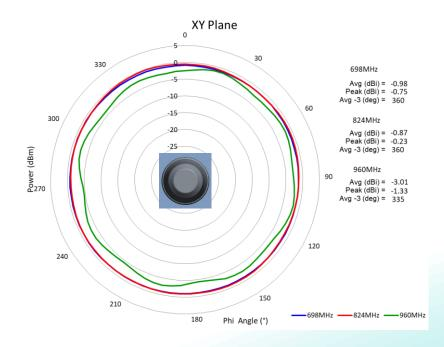
**PART NUMBER: W1978/W1979** 

### **CHARTS**

## Peak Gain



# Horizontal Plane radiation pattern at low band



Issue: 1729





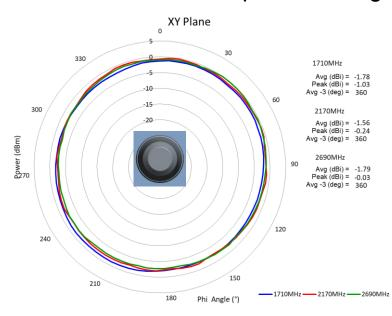
#### TECHNICAL DATA SHEET

**Description**: Direct Mount LPT Style Antenna 698-2700 MHz, U.FL/SMA(M)

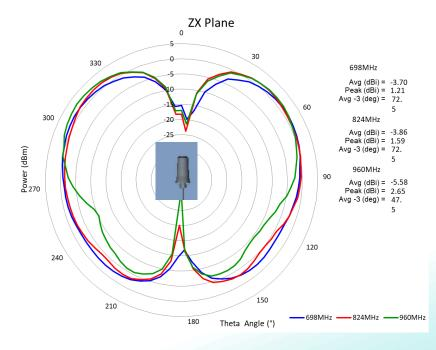
**PART NUMBER: W1978/W1979** 

### **CHARTS**

# Horizontal Plane radiation pattern at high band



# Vertical Plane radiation pattern at low band



Issue: 1729





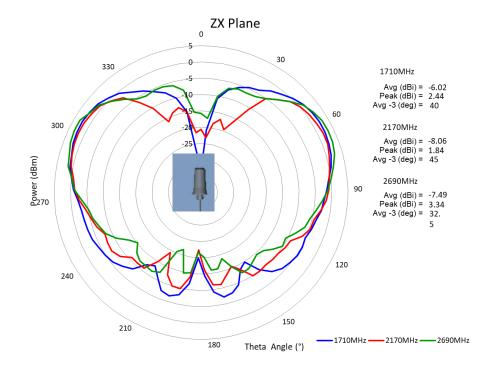
#### TECHNICAL DATA SHEET

**Description**: Direct Mount LPT Style Antenna 698-2700 MHz, U.FL/SMA(M)

**PART NUMBER: W1978/W1979** 

### **CHARTS**

# Vertical Plane radiation pattern at high band







#### TECHNICAL DATA SHEET

**Description**: Direct Mount LPT Style

Antenna 698-2700 MHz, U.FL/SMA(M)

**PART NUMBER: W1978/W1979** 

## **PACKAGING**

4pcs antenna per separated region, 6 separated regions per layer. Total 2 layers contain 48pcs antenna per box