BC807L; BC807LW 45 V, 500 mA PNP general-purpose transistors Rev. 1 — 5 January 2018

Product data sheet

Product profile 1

1.1 General description

PNP general-purpose transistors in a small SOT23 (TO-236AB) or SOT323 (SC-70) Surface-Mounted Device (SMD) plastic package.

Table 1. Product overview

Type number	Package						
	Nexperia	JEITA	JEDEC				
BC807-16L	SOT23	-	TO-236AB				
BC807-25L							
BC807-40L							
BC807-16LW	SOT323	SC70	-				
BC807-25LW							
BC807-40LW							

1.2 Features and benefits

- High current
- Three current gain selections
- · AEC-Q101 qualified

1.3 Applications

· General-purpose switching and amplification

1.4 Quick reference data

Table 2. Quick reference data

 T_{amb} = 25 °C unless otherwise specified.

Symbol	Parameter	Conditions	Min	Тур	Max	Unit
V _{CEO}	collector-emitter voltage	open base	-	-	-45	V
I _C	collector current		-	-	-500	mA
I _{CM}	peak collector current	single pulse; t _p ≤ 1 ms	-	-	-1	А

nexperia

BC807L; BC807LW

45 V, 500 mA PNP general-purpose transistors

Symbol	Parameter	Conditions		Min	Тур	Max	Unit
h _{FE}	DC current gain	V _{CE} = -1 V; I _C = -100 mA					
	BC807-16L; BC807-16LW		[1]	100	-	250	-
	BC807-25L; BC807-25LW	-	[1]	160	-	400	-
	BC807-40L; BC807-40LW		[1]	250	-	600	-

[1] pulsed; $t_p \le 300 \ \mu s$; $\delta \le 0.02$

2 Pinning information

Table 3. Pinning

Pin	Symbol	Description	Simplified outline	Graphic symbol
SOT23				
1	В	base		
2	E	emitter		C
3	С	collector		B E sym132
SOT323				
1	В	base		
2	E	emitter	3	C I
3	С	collector	1 2	B

45 V, 500 mA PNP general-purpose transistors

3 Ordering information

Table 4. Ordering information

Type number Package								
	Name	Description	Version					
BC807-16L	TO-236AB	Plastic surface-mounted package; 3 leads	SOT23					
BC807-25L								
BC807-40L								
BC807-16LW	SC70		SOT323					
BC807-25LW								
BC807-40LW								

4 Marking

Table 5. Marking							
Type number		Marking code					
BC807-16L	[1]	HL%					
BC807-25L	[1]	HM%					
BC807-40L	[1]	HN%					
BC807-16LW	[1]	C3%					
BC807-25LW	[1]	C4%					
BC807-40LW	[1]	C5%					

[1] % = placeholder for manufacturing site code

5 Limiting values

Table 6. Limiting values

In accordance with the Absolute Maximum Rating System (IEC 60134).

Symbol	Parameter	Conditions		Min	Max	Unit
V _{CBO}	collector-base voltage	open emitter		-	-50	V
V _{CEO}	collector-emitter voltage	open base		-	-45	V
V _{EBO}	emitter-base voltage	open collector		-	-7	V
lc	collector current			-	-500	mA
I _{CM}	peak collector current	single pulse; t _p ≤ 1 ms		-	-1	А
I _{BM}	peak base current	single pulse; t _p ≤ 1 ms		-	-200	mA
P _{tot}	total power dissipation BC807L (SOT23)	T _{amb} ≤ 25 °C	[1]	-	250	mW
	total power dissipation BC807LW (SOT323)		[1]	-	200	mW

BC807L; BC807LW

45 V, 500 mA PNP general-purpose transistors

Symbol	Parameter	Conditions	Min	Max	Unit
Tj	junction temperature		-	150	°C
T _{amb}	ambient temperature		-55	150	°C
T _{stg}	storage temperature		-65	150	°C

[1] Device mounted on an FR4 Printed-Circuit-Board (PCB); single-sided copper; tin-plated and standard footprint.

6 Thermal characteristics

Table 7. Th	nermal characteristics						
Symbol	Parameter	Conditions		Min	Тур	Max	Unit
R _{th(j-a)}	thermal resistance from junction to ambient SOT23	•	[1]	-	-	500	K/W
	thermal resistance from junction to ambient SOT323		[1]	-	-	625	K/W

[1] Device mounted on an FR4 PCB; single-sided copper; tin-plated and standard footprint.

7 Characteristics

Table 8. Characteristics

T_{amb} = 25 °C unless otherwise specified.

Symbol	Parameter	Conditions		Min	Тур	Мах	Unit
V _{(BR)CBO}	collector-base breakdown voltage	I _C = -100 μA; I _E = 0 A	_C = -100 μA; I _E = 0 A		-	-	V
V _{(BR)CEO}	collector-emitter breakdown voltage	I _C = -10 mA; I _B = 0 A	_C = -10 mA; I _B = 0 A		-	-	V
V _{(BR)EBO}	emitter-base breakdown voltage	I _E = -100 μA; I _C = 0 A	_E = -100 μA; I _C = 0 A		-	-	V
I _{CBO} collector-base		$V_{CB} = -40 \text{ V}; \text{ I}_{E} = 0 \text{ A}$		-	-	-100	nA
	cut-off current	V _{CB} = -40 V; I _E = 0 A; T _j = 150 °C		-	-	-5	μA
I _{EBO}	emitter-base cut-off current	V _{EB} = -5 V; I _C = 0 A		-	-	-100	nA
h _{FE}	DC current gain		1				
	BC807-16L, BC807-16LW	V _{CE} = -1 V; I _C = -100 mA	[1]	100	-	250	
	BC807-25L, BC807-25LW		[1]	160	-	400	
	BC807-40L, BC807-40LW		[1]	250	-	600	
	DC current gain	V _{CE} = -1 V; I _C = -500 mA	[1]	40	-	-	
V _{CEsat}	collector-emitter saturation voltage	I _C = -500 mA; I _B = -50 mA	[1]	-	-	-700	mV
V _{BE}	base-emitter voltage	V _{CE} = -1 V; I _C = -500 mA	[1]	-	-	-1.2	V

BC807L_BC807LW
Product data sheet

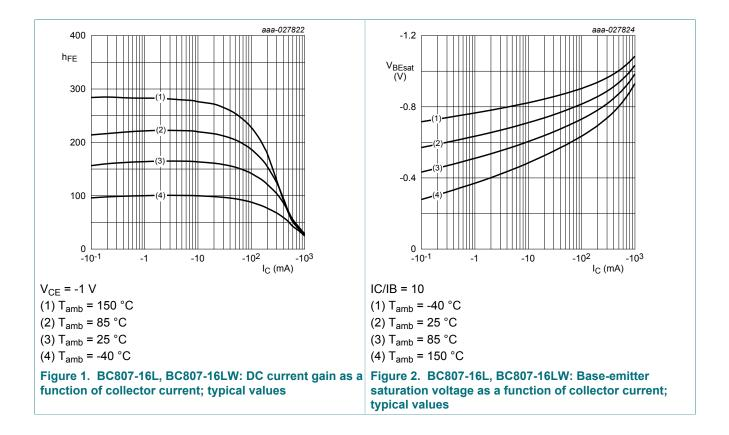
© Nexperia B.V. 2018. All rights reserved.

BC807L; BC807LW

45 V, 500 mA PNP general-purpose transistors

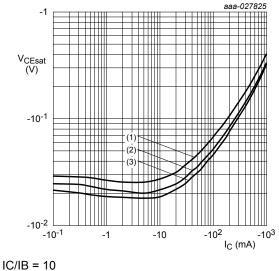
Symbol	Parameter	Conditions	Min	Тур	Мах	Unit
f _T	transition frequency	V_{CE} = -5 V; I _C = -10 mA; f = 100 MHz	80	-	-	MHz
C _c	collector capacitance	V_{CB} = -10 V; I _E = i _e = 0 A; f = 1 MHz	-	5.5	-	pF

[1] pulsed; $t_p \le 300 \ \mu s; \ \delta \le 0.02$



BC807L; BC807LW

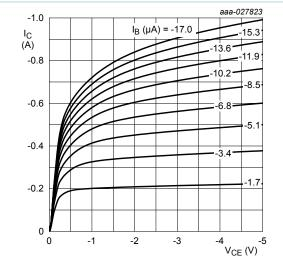
45 V, 500 mA PNP general-purpose transistors



(1) T_{amb} = 150 °C (2) T_{amb} = 25 °C

(3) T_{amb} = -40 °C

Figure 3. BC807-16L, BC807-16LW: Collector-emitter saturation voltage as a function of collector current; typical values







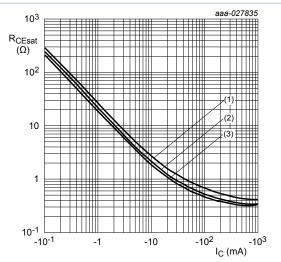




Figure 4. BC807-16L, BC807-16LW: Collector-emitter saturation resistance as a function of collector current; typical values

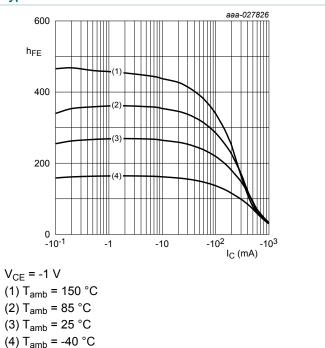
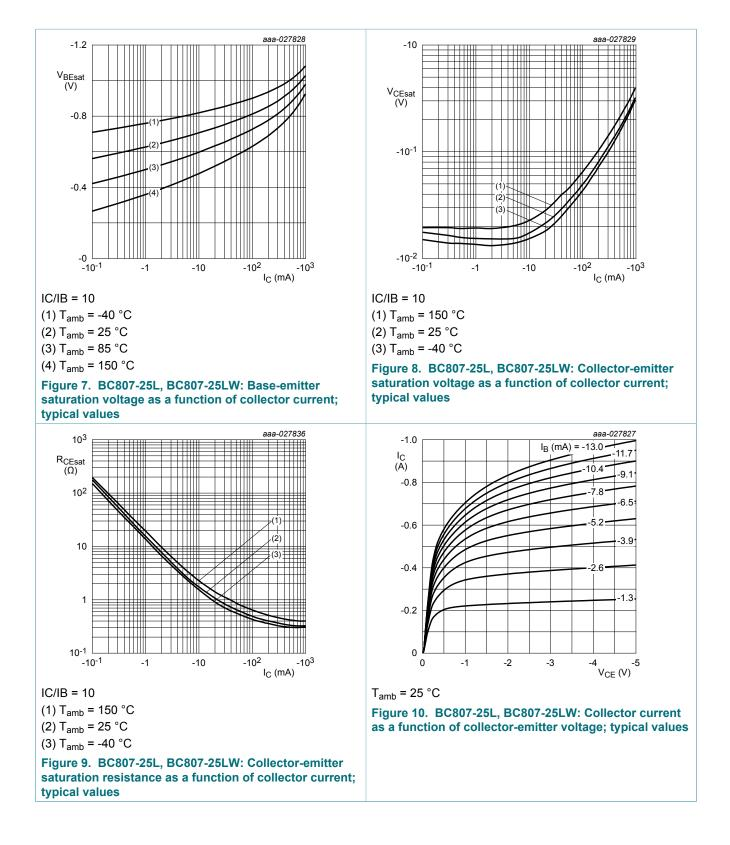


Figure 6. BC807-25L, BC807-25LW: DC current gain as a function of collector current; typical values

BC807L_BC807LW **Product data sheet**

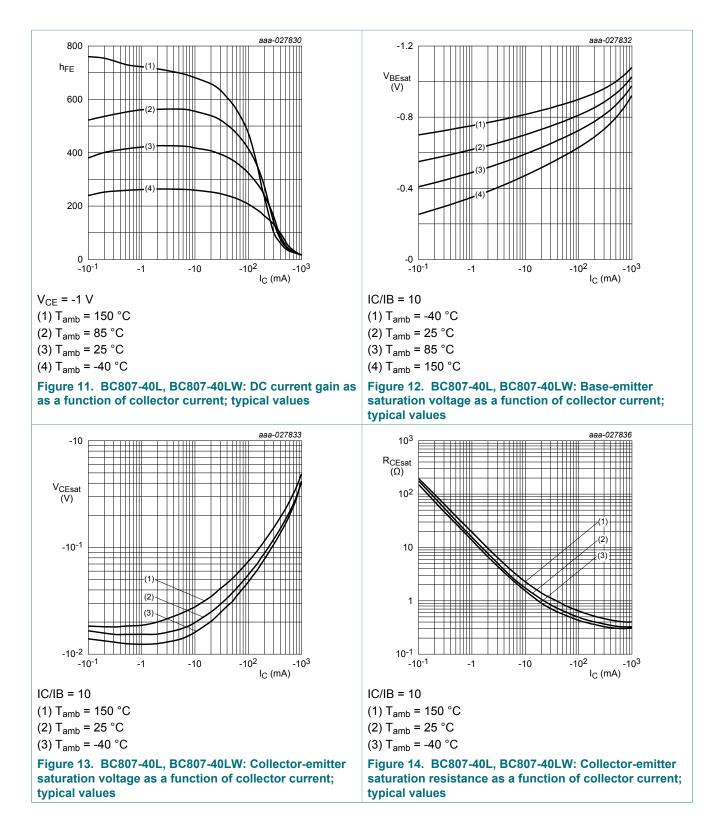
BC807L; BC807LW

45 V, 500 mA PNP general-purpose transistors



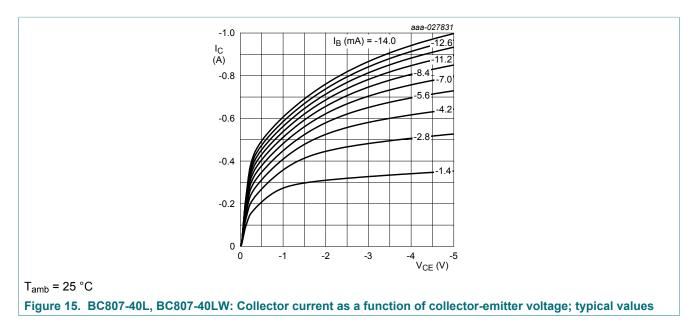
BC807L; BC807LW

45 V, 500 mA PNP general-purpose transistors



BC807L; BC807LW

45 V, 500 mA PNP general-purpose transistors



8 Test information

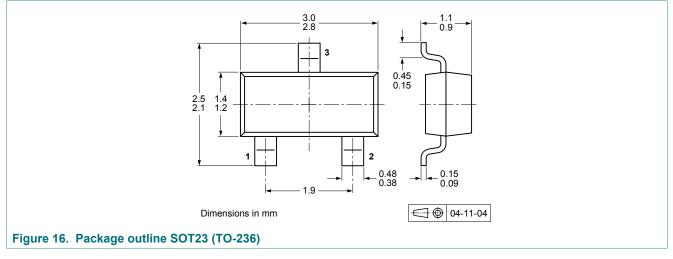
8.1 Quality information

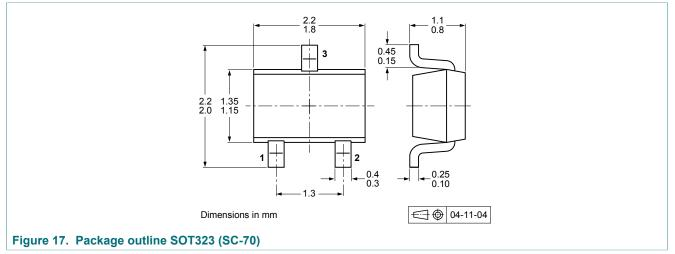
This product has been qualified in accordance with the Automotive Electronics Council (AEC) standard Q101 - Stress test qualification for discrete semiconductors, and is suitable for use in automotive applications.

45 V, 500 mA PNP general-purpose transistors

9 Package outline

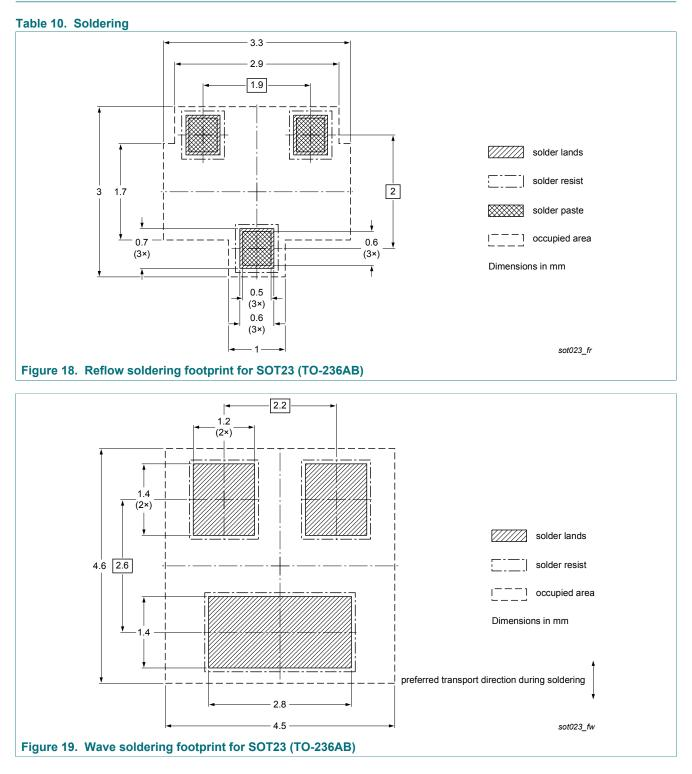
Table 9. Package outline





45 V, 500 mA PNP general-purpose transistors

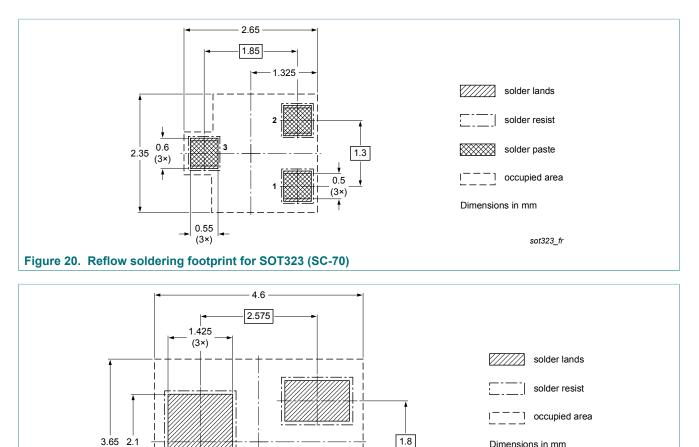
10 Soldering



BC807L_BC807LW
Product data sheet

BC807L; BC807LW

45 V, 500 mA PNP general-purpose transistors



ł

09

(2×) t

Dimensions in mm

preferred transport direction during soldering

sot323_fw

Figure 21. Wave soldering footprint for SOT323 (SC-70)

3.65 2.1

45 V, 500 mA PNP general-purpose transistors

11 Revision history

Table 11. Revision history				
Document ID	Release date	Data sheet status	Change notice	Supersedes
BC807L_BC807LW v.1	20180105	Product data sheet	-	-

45 V, 500 mA PNP general-purpose transistors

12 Legal information

12.1 Data sheet status

Document status ^{[1][2]}	Product status ^[3]	Definition	
Objective [short] data sheet	Development	This document contains data from the objective specification for product development.	
Preliminary [short] data sheet	Qualification	This document contains data from the preliminary specification.	
Product [short] data sheet	Production	This document contains the product specification.	

Please consult the most recently issued document before initiating or completing a design. [1]

The term 'short data sheet' is explained in section "Definitions". [2] [3]

The product status of device(s) described in this document may have changed since this document was published and may differ in case of multiple devices. The latest product status information is available on the Internet at URL http://www.nexperia.com.

12.2 Definitions

Draft — The document is a draft version only. The content is still under internal review and subject to formal approval, which may result in modifications or additions. Nexperia does not give any representations or warranties as to the accuracy or completeness of information included herein and shall have no liability for the consequences of use of such information.

Short data sheet — A short data sheet is an extract from a full data sheet with the same product type number(s) and title. A short data sheet is intended for quick reference only and should not be relied upon to contain detailed and full information. For detailed and full information see the relevant full data sheet, which is available on request via the local Nexperia sales office. In case of any inconsistency or conflict with the short data sheet, the full data sheet shall prevail.

Product specification - The information and data provided in a Product data sheet shall define the specification of the product as agreed between Nexperia and its customer, unless Nexperia and customer have explicitly agreed otherwise in writing. In no event however, shall an agreement be valid in which the Nexperia product is deemed to offer functions and qualities beyond those described in the Product data sheet.

12.3 Disclaimers

Limited warranty and liability - Information in this document is believed to be accurate and reliable. However, Nexperia does not give any representations or warranties, expressed or implied, as to the accuracy or completeness of such information and shall have no liability for the consequences of use of such information. Nexperia takes no responsibility for the content in this document if provided by an information source outside of Nexperia. In no event shall Nexperia be liable for any indirect, incidental, punitive, special or consequential damages (including - without limitation lost profits, lost savings, business interruption, costs related to the removal or replacement of any products or rework charges) whether or not such damages are based on tort (including negligence), warranty, breach of contract or any other legal theory. Notwithstanding any damages that customer might incur for any reason whatsoever, Nexperia's aggregate and cumulative liability towards customer for the products described herein shall be limited in accordance with the Terms and conditions of commercial sale of Nexperia

Right to make changes - Nexperia reserves the right to make changes to information published in this document, including without limitation specifications and product descriptions, at any time and without notice. This document supersedes and replaces all information supplied prior to the publication hereof.

Applications — Applications that are described herein for any of these products are for illustrative purposes only. Nexperia makes no representation or warranty that such applications will be suitable for the specified use without further testing or modification. Customers are responsible for the design and operation of their applications and products using Nexperia products, and Nexperia accepts no liability for any assistance with applications or customer product design. It is customer's sole responsibility to determine whether the Nexperia product is suitable and fit for the customer's applications and products planned, as well as for the planned application and use of customer's third party customer(s). Customers should provide appropriate design and operating safeguards to minimize the risks associated with their applications and products. Nexperia does not accept any liability related to any default, damage, costs or problem which is based on any weakness or default in the customer's applications or products, or the application or use by customer's third party customer(s). Customer is responsible for doing all necessary testing for the customer's applications and products using Nexperia products in order to avoid a default of the applications and the products or of the application or use by customer's third party customer(s). Nexperia does not accept any liability in this respect.

Limiting values — Stress above one or more limiting values (as defined in the Absolute Maximum Ratings System of IEC 60134) will cause permanent damage to the device. Limiting values are stress ratings only and (proper) operation of the device at these or any other conditions above those given in the Recommended operating conditions section (if present) or the Characteristics sections of this document is not warranted. Constant or repeated exposure to limiting values will permanently and irreversibly affect the quality and reliability of the device.

Terms and conditions of commercial sale — Nexperia products are sold subject to the general terms and conditions of commercial sale, as published at http://www.nexperia.com/profile/terms, unless otherwise agreed in a valid written individual agreement. In case an individual agreement is concluded only the terms and conditions of the respective agreement shall apply. Nexperia hereby expressly objects to applying the customer's general terms and conditions with regard to the purchase of Nexperia products by customer.

No offer to sell or license - Nothing in this document may be interpreted or construed as an offer to sell products that is open for acceptance or the grant, conveyance or implication of any license under any copyrights, patents or other industrial or intellectual property rights.

Suitability for use in automotive applications - This Nexperia product has been qualified for use in automotive applications. Unless otherwise agreed in writing, the product is not designed, authorized or warranted to be suitable for use in life support, life-critical or safety-critical systems or equipment, nor in applications where failure or malfunction of an Nexperia product can reasonably be expected to result in personal injury, death or severe property or environmental damage. Nexperia and its suppliers accept no liability for inclusion and/or use of Nexperia products in such equipment or applications and therefore such inclusion and/or use is at the customer's own risk

BC807L BC807LW **Product data sheet**

45 V, 500 mA PNP general-purpose transistors

Quick reference data — The Quick reference data is an extract of the product data given in the Limiting values and Characteristics sections of this document, and as such is not complete, exhaustive or legally binding.

Export control — This document as well as the item(s) described herein may be subject to export control regulations. Export might require a prior authorization from competent authorities.

Translations — A non-English (translated) version of a document is for reference only. The English version shall prevail in case of any discrepancy between the translated and English versions.

12.4 Trademarks

Notice: All referenced brands, product names, service names and trademarks are the property of their respective owners.

BC807L; BC807LW

45 V, 500 mA PNP general-purpose transistors

Contents

1	Product profile	
1.1	General description	1
1.2	Features and benefits	1
1.3	Applications	1
1.4	Quick reference data	1
2	Pinning information	2
3	Ordering information	3
4	Marking	3
5	Limiting values	
6	Thermal characteristics	4
7	Characteristics	4
8	Test information	9
8.1	Quality information	9
9	Package outline	
10	Soldering	11
11	Revision history	
12	Legal information	14

Please be aware that important notices concerning this document and the product(s) described herein, have been included in section 'Legal information'.

© Nexperia B.V. 2018.

All rights reserved.

For more information, please visit: http://www.nexperia.com For sales office addresses, please send an email to: salesaddresses@nexperia.com

Date of release: 5 January 2018 Document identifier: BC807L_BC807LW