

date 12/12/2016

page 1 of 4

MODEL: SJ2-35355A-SMT-TR **DESCRIPTION: AUDIO JACK**

FEATURES

- mid mount SMT for low profile designs
- right angle
- reflow solder compatible





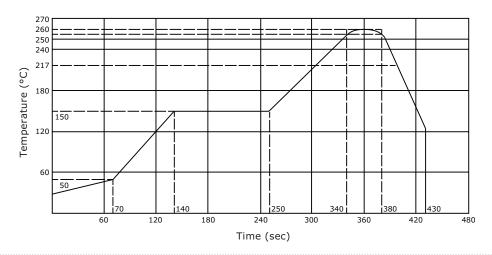
SPECIFICATIONS

parameter	conditions/description	min	typ	max	units
rated input voltage			12		Vdc
rated input current				1	А
contact resistance ¹	between terminal and mating plug between terminal in a closed circuit			50 30	mΩ mΩ
insulation resistance	at 500 Vdc	100			MΩ
voltage withstand	for 1 minute			500	Vac
insertion/withdrawal force		0.3		3	kg
operating temperature		-25		85	°C
life	at a rate of 24 cycles/minute		5,000		cycles
flammability rating	UL94V-0				
RoHS	2011/65/EU				

- When measured at a current of less than 100 mA/1 kHz
 All specifications measured at 10~35°C, humidity at 45~85%, under standard atmospheric pressure, unless otherwise noted.

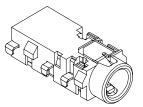
SOLDERABILITY

parameter	conditions/description	min	typ	max	units
reflow soldering	see reflow profile	255	260	265	°C

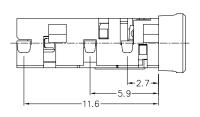


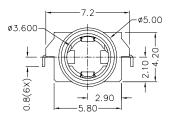
MECHANICAL DRAWING

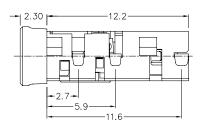
units: mm tolerance: $X.X \pm 0.2 \text{ mm}$ $X.XX \pm 0.10 \text{ mm}$ $X.XXX \pm 0.050 \text{ mm}$ PCB: ±0.05 mm

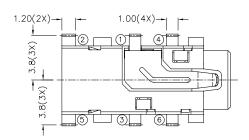


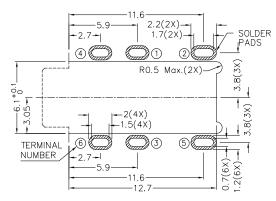
	MATERIAL	PLATING
terminal 1	copper alloy	gold flash
terminal 2	copper alloy	gold flash
terminal 3	copper alloy	gold flash
terminal 4	copper alloy	gold flash
terminal 5	copper alloy	gold flash
terminal 6	copper alloy	gold flash
plastic	PA10T	



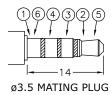








Recommended PCB Layout Top View



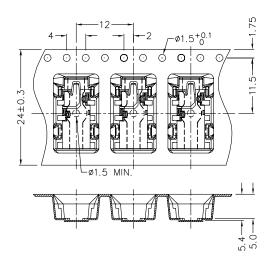
Model No.	SJ2-35355A-SMT-TR
Schematic	0 1 0 4 0 5 0 2 0 3 0 6
PIN	
1	sleeve
2	tip
3	ring 1
4	ring 2
5	tip
6	sleeve

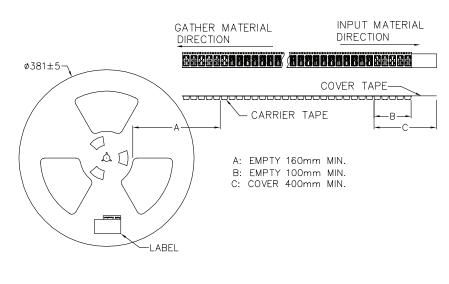
PACKAGING

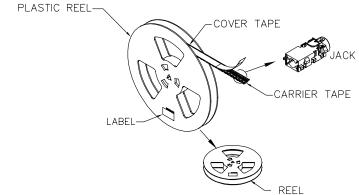
units: mm

Reel Size: Ø381 mm

Reel QTY: 1,400 pcs per reel







REVISION HISTORY

rev.	description	date
1.0	initial release	12/12/2016

The revision history provided is for informational purposes only and is believed to be accurate.



Headquarters 20050 SW 112th Ave. Tualatin, OR 97062 **800.275.4899**

Fax 503.612.2383 **cui**.com techsupport@cui.com

CUI offers a one (1) year limited warranty. Complete warranty information is listed on our website.

CUI reserves the right to make changes to the product at any time without notice. Information provided by CUI is believed to be accurate and reliable. However, no responsibility is assumed by CUI for its use, nor for any infringements of patents or other rights of third parties which may result from its use.