


# **OptoTEC™ Series OT08-08-F0-0303**

Smart Technology. Delivered.™

## Thermoelectric Modules



The OptoTEC™ Series is a miniature thermoelectric module (TEM). This product series is primarily used in applications to stabilize the temperature of sensitive optical components in telecom and photonics industries.

This product line is available in multiple configurations and surface finishing options. Assembled with Bismuth Telluride semiconductor material and thermally conductive Aluminum Oxide ceramics, the OptoTEC™ Series is designed for lower current and lower heat-pumping applications. Custom designs are available to accommodate metallization, pretinning, ceramic patterns, and solder posts, however MOQ applies.

Americas: +1.919.597.7300 Europe: +46.31.420530 Asia: +86.755.2714.1166 ets.sales@lairdtech.com www.lairdtech.com

#### **FEATURES**

- Miniature geometric sizes
- Precise temperature control
- Reliable solid state operation
- No sound or vibration
- DC operation
- RoHS compliant

#### **APPLICATIONS**

- Laser diodes
- CCD cameras
- Infrared (IR) sensors
- Pump lasers
- Crystal oscillators
- Optical transceivers

## **SPECIFICATIONS**

TECHNICAL		
Hot Side Temperature (°C)	25°C	50°C
Qmax (Watts)	0.4	0.5
Delta Tmax (°C)	67	77
Imax (Amps)	0.8	0.8
Vmax (Volts)	1.0	1.0
Module Resistance (Ohms)	1.04	1.18

SUFFIX	THICKNESS (PRIOR TO TINNING)	FLATNESS & PARALLELISM	HOT FACE	COLD FACE	LEAD LENGTH
11	0.096"±0.002"	0.002" /0.002"	Lapped	Lapped	2.0"
ТВ	0.096"±0.0005"	0.0005"/0.0005"	Lapped	Lapped	2.0"
00	0.110"±0.005"	NA / NA	Metallized	Metallized	2.0"
22	0.110"±0.005"	NA / NA	Pre-tinned	Pre-tinned	2.0"
GG	0.110"±0.005"	NA / NA	Au plated	Au plated	2.0"

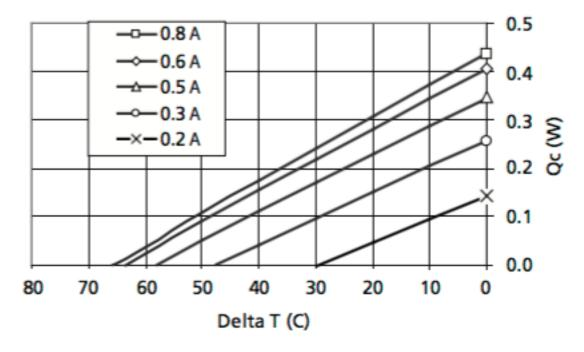
#### **SEALING OPTIONS**

SUFFIX	SEALANT	COLOR	TEMP RANGE	DESCRIPTION
RT	RTV	White	-60 to 204 °C	Non-corrosive, silicone adhesive
EP	Ероху	Black	-55 to 150 °C	Low density syntactic foam epoxy encapsulant

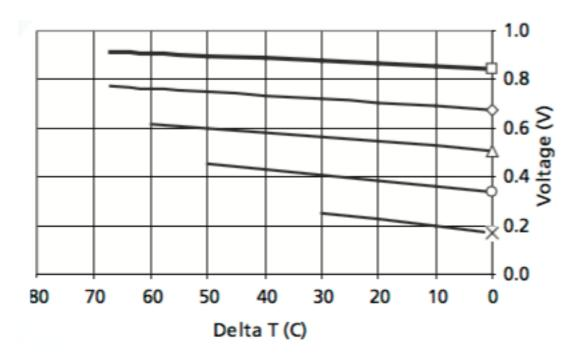


## Performance Curves at Th =25°C

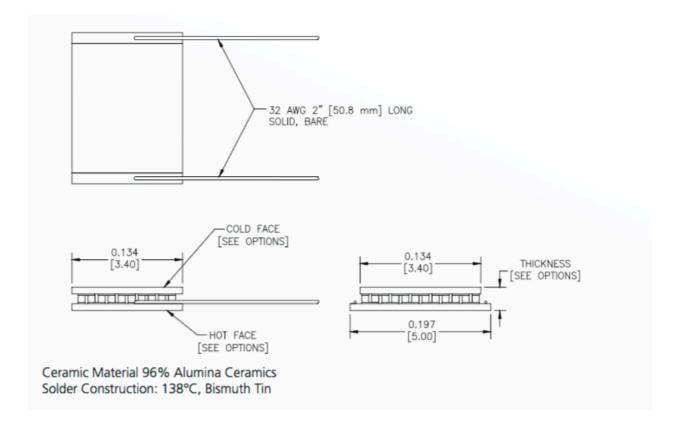
## **THERMO**



## **ELECTRIC**







### **NOTES**

- 1. Max operating temperature: 80°C
- 2. Do not exceed Imax or Vmax when operating module
- 3. Reference assembly guidelines for recommended installation
- 4. Solder tinning also available on metallized ceramics

## Laird-ETS-OT08-08-F0-0303-Data-Sheet-082216

Any information furnished by Laird Technologies, Inc. and its agents is believed to be accurate and reliable. All specifications are subject to change without notice. Responsibility for the use and application of Laird Technologies materials rests with the end user. Laird Technologies makes no warranties as to the fitness, merchantability, suitability or non- infringement of any Laird Technologies materials or products for any specific or general uses. Laird Technologies shall not be liable for incidental or consequential damages of any kind. All Laird Technologies products are sold pursuant to the Laird Technologies' Terms and Conditions of sale in effect from time to time, a copy of which will be furnished upon request. © Copyright 2016 Laird Technologies, Inc. All Rights Reserved. Laird, Laird Technologies, the Laird Technologies Logo, and other marks are trademarks or registered trademarks of Laird Technologies, Inc. or an affiliate company thereof. Other product or service names may be the property of third parties. Nothing herein provides a license under any Laird Technologies or any third party intellectual property rights.