

CY3670

PTG Programming Kit

Features

- · Supports multiple Cypress EPROM Field Programmable Clock Generators: CY2071AF, CY2291F, CY2292F, CY2292FZ, CY2907F8, and CY2907F14
- Separate device-specific socket adapters
- · Allows quick and easy prototyping
- · Compact design for ease of portability
- Easy to use interface: Windows 95, Windows 98, and Windows NT 4.0 compatible
- User-friendly CyClocksTM software for JEDEC file development

Functional Description

The CY3670 FTG programming kit provides users with a PC the ability to program Cypress EPROM Field-Programmable Clock Generators quickly and easily. The two setup require-ments are a power connection and a serial port connection with the PC, as shown in Figure 1.

Using CyClocksTM software, users configure their parts to given specifications and generate the corresponding JEDEC file.

Kit Contents

- Programmer Unit
- Serial Port Cable
- AC/DC Adapter
- CD containing
- CyClocksTM Software
- CY_FTG_V2 Programmer Software
- Datasheets of supported devices

Device-specific socket adapters for the CY2071AF and CY2292F (socket adapters for the other devices are available separately)

In addition, CyClocksTM software has PPM optimization and power calculations.

The JEDEC file is then loaded into the CY_FTG_V2 software that communicates with the programmer. The CY_FTG_V2 software also has blank-check capabilities along with the ability to read, verify and view the EPROM table from a programmed device. This procedure is outlined in Figure 1

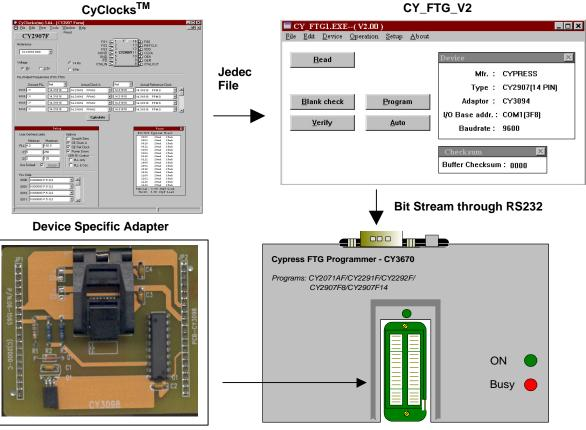


Figure 1. Programming Procedure

3901 North First Street • San Jose CA 95134 • 408-943-2600 Revised March 12, 2002

CY_FTG_V2



Set Up

Hardware

The CY3670 FTG programming kit has a very simple setup procedure. As shown in *Figure 2*, the two connections are the power and the RS232 cable to the computer. The programmer must be hooked up to a PC through a serial port and must

receive power through the included AC/DC adapter which is, in turn, hooked up to a standard 110V/220V wall outlet. Then, using the appropriate adapter for the device that is to be programmed, everything needed to program the part is complete.

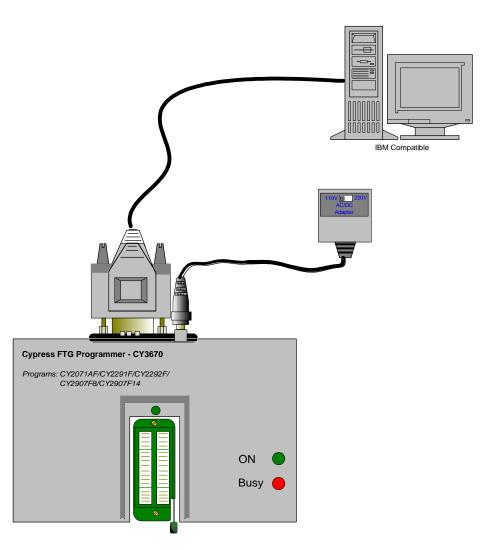


Figure 2. FTG Programming Kit Setup^[1]

Note:

1. When plugging the AC/DC adapter into an outlet, be sure to set the 110V/220V switch to the correct setting (110V in the US) as shown on the power adapter in Figure 2. If no switch exists it will automaically select between 110V and 220V.



Figure 3 is a close up of the socket and illustrates the correct orientation for placing the device in the socket. The device should be placed according to the device placement that

appears on each adapter. The dots correspond to pin 1 of the device.

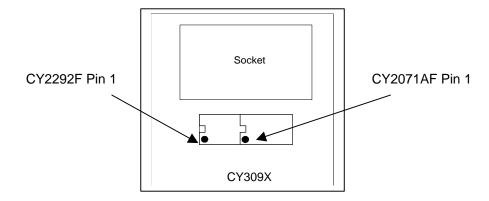


Figure 3. Device Orientation Diagram On The Adapter

Software^[2]

Setting up the software is just as easy as setting up the hardware. The included CD contains CyClocksTM, CY_FTG_V2, a readme file, and a folder containing datasheets. The readme file contains information on programming procedures and should be read first...

should be read first. To install CyClocksTM, simply run the setup file in the CyClocksTM folder. It prompts the user with a few questions and the goes through a self-install procedure. The CY_FTG_V2 software does not require installation. Sim-

The CY_FTG_V2 software does not require installation. Simply copy the CY_FTG_V2 directory from the CD to the desired location on your machine. A COM port and BAUD rate must be set the first time CY_FTG_V2 is run.

Adapters

Depending on the device to be programmed, the appropriate adapter may be included in the kit, or can be ordered from Cypress Semiconductor. To order an adapter, contact your local Cypress FAE or go to http://www.cypress.com/design/store/eprom.html. Table 1 below lists the available adapters and their corresponding devices.

Adapter Number	Programming Device
CY3093	CY2291F
CY3095	CY2292F
CY3096	CY2071AF
CY3097	CY2907F8
CY3098	CY2907F14
CY3099	CY2292FZ

Notes:

2. Be sure to check for CyClocksTM updates at http://www.cypress.com/design/products/clock/clocks.html

Ordering Information

Ordering Code	Operating Voltage
CY3670	110V / 220V



Document Title: CY3670 PTG Programming Kit Document Number: 38-07410					
REV.	ECN NO.	Issue Date	Orig. of Change	Description of Change	
NEW	114457	03/22/02	CKN	New Datasheet	

© Cypress Semiconductor Corporation, 2002. The information contained herein is subject to change without notice. Cypress Semiconductor Corporation assumes no responsibility for the use of any circuitry other than circuitry embodied in a Cypress Semiconductor product. Nor does it convey or imply any license under patent or other rights. Cypress Semiconductor does not authorize its products for use as critical components in life-support systems where a malfunction or failure may reasonably be expected to result in significant injury to the user. The inclusion of Cypress