### **Features**

- Efficiency 82% Full Load
- 1:1 Input Range

### Unregulated Converters

1kVDC and 2kVDC Isolation Option

## EN pending & UL Certified -40°C to +100°C Operating Temperature Range

• 1W SMD Package

### Description

The R1S/E series is an unregulated DC/DC converter in fully encapsulated open Frame package style. This series has been designed to offer exceptionally high efficiency at low loads and an extended operating temperature range. Uses include battery powered supplies, green energy applications and general isolating/converting DC power where board space and high efficiency is a premium.

#### **Selection Guide**

Part Number SMD	lsolation Voltage (kVDC)	Input Voltage (VDC)	Output Voltage (VDC)	Output Current (mA)	Efficiency (typ.)	Capacitive Load (max.) <sup>(1)</sup>
R1S**-3.305/I	E* 1	3.3	5	200	81%	2200µF
R1S**-0505/E	* 1	5	5	200	81%	2200µF
R1S**-1205/E	* 1	12	5	200	82%	2200µF
R1S**-2405/E	* 1	24	5	200	80%	2200µF

\*\* without marking denotes 5 pins out of 8 fitted (includes /H option) - e.g. R1S-3.305/EH

\*\* with marking "8" denotes 8 pins out of 8 fitted (/H option not available) - e.g. R1S8-3.305/E

\* add Suffix "/H" for 2kVDC Isolation Voltage - e.g. R1S-3.305/EH

\* add Suffix "/P" for Continuous Short Protection - e.g. R1S-3.305/EHP, R1S8-3.305/EP

\* add Suffix "-R" for tape & reel packing - e.g. R1S-3.305/EHP-R, R1S8-3.305/E-R

#### **Specifications** (measured at T<sub>A</sub> = 25°C, nominal input voltage, full load and after warm-up)

opoundationo (measure	u at 1A – 20 0, nominal input voltage, fuil ioai	a and altor warm up		
Input Voltage Range		±10%		
Output Voltage Accuracy	3.3V, 5V, 12V, 24V	±5% max.		
Line Voltage Regulation	3.3V, 5V, 12V, 24V	1.2% max.		
(low line to high line at full le	oad)			
Load Voltage Regulation	Load Deviation 10% to 100%	15% max.		
Output Ripple and Noise (20	DMHz BW) 50	mVp-p typ., 100mVp-p max.		
Operating Frequency (Vin=r	nominal input)	20kHz min. / 90kHz max.		
Efficiency		see Selection Guide		
Minimum Load = 0%	Specifications valid	Specifications valid for 10% minimum load only		
Isolation Voltage	(tested for 1 second)	1000 VDC		
	(rated for 1 minute***)	500VAC / 60Hz		
H-Suffix	(tested for 1 second)	2000 VDC		
H-Suffix	(rated for 1 minute***)	1000VAC / 60Hz		
Isolation Capacitance		75pF max.		
Isolation Resistance	(Viso=500V)	10GΩ min.		
Short-Circuit Protection		1 second		
Operating Temperature Ran	ge	-40°C to +100°C		
Storage Temperature		-55°C to +125°C		
Reflow Temperature	RoHS compliant 245°C (30 see	c.), Peak 255°C (5sec.) max.		
Vapor Phase Process	(for more details see Application Notes)	230°C (90 sec.) max.		
Relative Humidity		95% RH		
Package Weight	(R1S8/xx05/E = 1.1g)	1.0g		
Packing Quantity		40 pcs per Tube		
		500 pcs per Reel		
MTBF (+25°C)	using MIL-HDBK 217F	3459 x 10 <sup>3</sup> hours		
MTBF (+100°C)	using MIL-HDBK 217F	756 x 10 <sup>3</sup> hours		
Certifications				
UL General Safety	Report: E358085	UL60950-1		
EN General Safety	Report: SPCLVD1112018	EN60950-1 2nd Edition		
Note: Detailed Information s	see Application Notes chapter "MTBF"			

Note: Detailed Information see Application Notes chapter "MIBF"

\*\*\*Any data referred to in this datasheet are of indicative nature and based on our practical experience only. For further details, please refer to our Application Notes.



with 3 year Warranty



# 1 Watt SMD Single Output





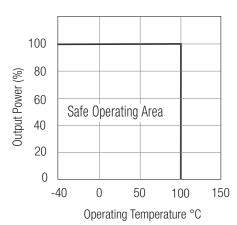


EN-60950-1 Certified UL-60950-1 Certified

R1S/E

## **Derating-Graph**

(Ambient Temperature)

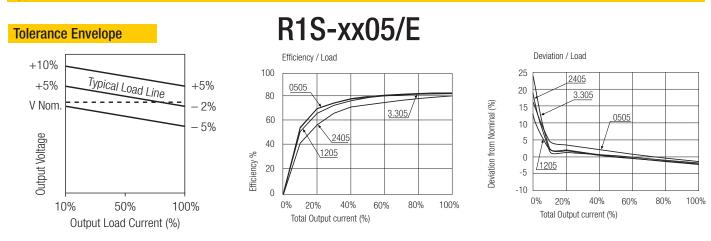


**Refer to Application Notes** 

### ECONOLINE DC/DC-Converter

### **Typical Characteristics**

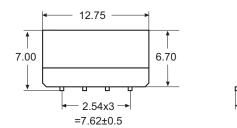




Notes

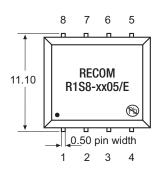
Note 1: Maximum capacitive load is defined as the capacitive load that will allow start up in under 1 second without damage to the converter.

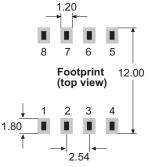
#### Package Style and Pinning





8 Pins:





	runcuon	i uncuon	
Pin #	5 Pins	8 Pins	
1	-Vin	-Vin	
2	+Vin	+Vin	
4	-Vout	-Vout	
5	+Vout	+Vout	
3,6,7	NA	NC	
8	NC	NC	

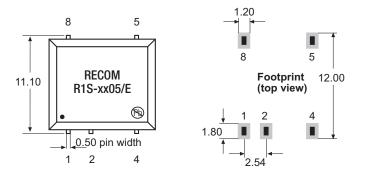
Function

Function

NA = No Available Connection

Pin Connections

5 Pins:



The product information and specifications are subject to change without prior notice. RECOM products are not authorized for use in safety-critical applications (such as life support) without RECOM's explicit written consent. A safety-critical application is defined as an application where a failure of a RECOM product may reasonably be expected to endanger or cause loss of life, inflict bodily harm or damage property. The buyer shall indemnify and hold harmless RECOM, its affiliated companies and its representatives against any damage claims in connection with the unauthorized use of RECOM products in such safety-critical applications.